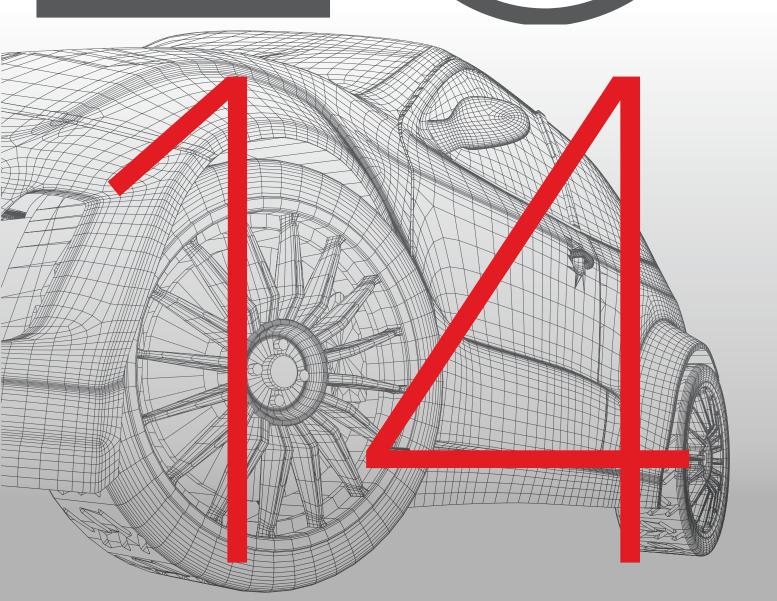
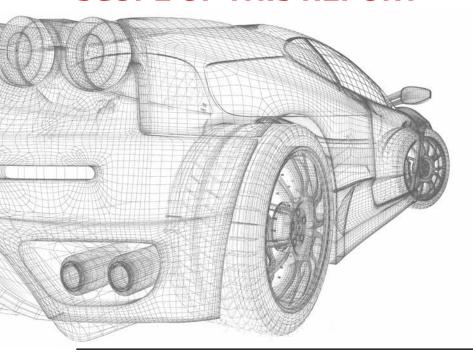


Holdings Limited

Integrated Annual Report



SCOPE OF THIS REPORT



This integrated annual report is a holistic and integrated representation of the Group's performance, in terms of both finances and sustainability, for the year ended 28 February 2014. It contains information about the operations of the Group and the opportunities, risks and other material issues it faces in the normal course of business.

This integrated annual report has been approved by the Board. In its opinion the report is a complete, timely, relevant and accurate disclosure of information on a basis comparable with that of previous years.

OUR MISSION



CUSTOMERS

to provide a total commitment to customer satisfaction in all aspects of business, and to ensure that our customers are treated fairly and equitably by a motivated, well-trained team of specialists.



SUPPLIERS

to conduct our relationship in an ethical and supportive manner conducive to the achievement of mutual long-term profit and market share objectives.



EMPLOYEES

to provide a stable and challenging work environment in which employees are treated on an equal opportunity basis with open lines of communication, are encouraged to participate to the maximum of their ability and are rewarded commensurate with their achievement.



SHAREHOLDERS

to produce a consistent, meaningful growth in earnings and dividends, commensurate with the risks involved, after making adequate provision for future expansion.

In doing so, to become a valued, respected and committed contributor to the society in which we all coexist.

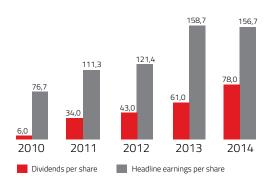
CONTENTS

Scope of this report	Inside front
Our mission	Inside front
Group financial highlights	2
Group profile and structure	3
Board of directors	4
Group five-year statistical review	6
Definitions	6
Group five-year financial review	7
Group operations	8
Report of the chief executive officer	12
Corporate governance	16
Report of the audit and risk assessment committee	33
Report of the social, ethics and transformation committee	34
Certification by the company secretary	34
Directors' responsibility for financial reporting	35
Directors' report	36
Independent auditor's report	38
Segment information	39
Group statement of financial position	40
Company statement of financial position	41
Statements of comprehensive income	42
Group statement of changes in equity	43
Company statement of changes in equity	44
Statements of cash flows	45
Notes to the financial statements	46
Subsidiaries	78
Directors' emoluments	79
Directors' shareholding	80
Analysis of ordinary shareholders	81
Stock exchange performance	81
Notice of meeting	82
Curricula vitae	84
Form of proxy	inserted
Administration	inside back
Shareholders' diary	inside back

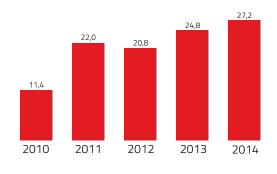
GROUP FINANCIAL HIGHLIGHTS

		2014	Restated 2013	% Change
Total assets	(R'000)	2 574 110	2 494 624	3,2
Net asset value per share	(cents)	604	625	(3,4)
Revenue	(R'000)	10 831 384	9 808 733	10,4
Operating profit	(R'000)	320 224	289 827	10,5
Net profit attributable to ordinary shareholders	(R'000)	169 440	156 810	8,1
Cash generated from operations	(R'000)	451 379	185 626	143,2
Return on shareholders' funds	(%)	27,2	24,8	9,7
Earnings per share	(cents)	156,8	144,5	8,5
Headline earnings per share	(cents)	156,7	158,7	(1,3)
Dividends paid per share	(cents)	78,0	61,0	27,9
Dividend declared – payable June 2014	(cents)	50,0	50,0	-

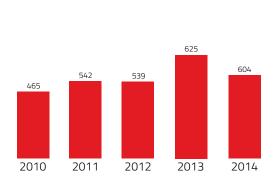
Headline earnings and dividends per share (cents)



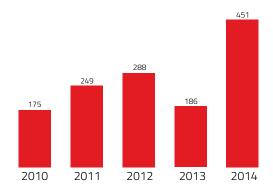
Return on shareholders' funds (%)



Net asset value per share (cents)



Cash generated from operations (R'million)



GROUP PROFILE AND STRUCTURE



RETAIL MOTOR

VOLVO

Volvo Bryanston Volvo Cape Town Volvo Hatfield Volvo Pretoria East Volvo Tygervalley Volvo Umhlanga Volvo West Rand

FORD/MAZDA

Kempster Auto

Bluff Durban Umhlanga Rocks Steyns Auto

Pretoria

Rand Auto Randburg Metro Auto

Pretoria **Hatfield Auto**

Pretoria

NISSAN

Datcentre Nissan

Durban Hillcrest Pietermaritzburg Pinetown CMH Nissan

Cape Town Midrand Sandton

SUZUKI

Pinetown **Umhlanga Rocks**

Bryanston

FIAT/ALFA ROMEO

CMH Umhlanga CMH Pietermaritzburg **CMH Hatfield**

GENERAL MOTORS

East Rand GM Boksburg West Rand GM Constantia Umhlanga GM Umhlanga Rocks

TOYOTA

CMH Toyota Alberton CMH Toyota Melrose CMH Toyota Umhlanga

JAGUAR

Jaguar Cape Town Jaguar Pretoria East Jaguar Umhlanga

HONDA

Honda Hatfield Honda Menlyn Honda Pinetown Honda The Glen

UD TRUCKS

CMH Commercial Pietermaritzburg Westmead

LAND ROVER

Land Rover Cape Town Land Rover Pretoria Land Rover Pretoria East Land Rover Umhlanga

BMW/MINI

Lyndhurst Auto Melrose Arch Menlyn Auto Umhlanga Auto

VOLKSWAGEN

Cape City VW Cape Town

LEXUS

Umhlanga

MITSUBISHI

Menlyn

CITROËN

Citroën Hatfield

RENAULT

Midrand

INFINITI

Pinetown

INVESTMENT CARS

Bryanston

BMW APPROVED REPAIR CENTRE

Umhlanga Rocks Wynberg

NAVISTAR

CMH Commercial International Pinetown

MAHINDRA/ **SSANGYONG**

Menlvn

MORRIS GARAGES (MG)

Fast Rand



CAR HIRE

FIRST CAR RENTAL

OR Tambo (Johannesburg), King Shaka International (Durban), Bloemfontein, Port Elizabeth, Kimberley, Upington, East London, Nelspruit, George, Richards Bay, Pietermaritzburg, Mthatha, Lanseria and Cape Town airports, Cape Town central, Braamfontein, Durban, Pomona, Centurion, Sandton, Randburg, Pretoria, Bellville, Roodepoort, Polokwane, Stellenbosch, Rondebosch, Boksburg, Pinetown, Klerksdorp, Menlyn, Umhlanga Ridge, Witbank, Midrand, Southbroom, Rustenburg



BONERTS

Johannesburg

NATIONAL WORKSHOP EQUIPMENT

Pinetown

BRITISH MOTORS DISTRIBUTORS

Durban Randburg

CMH GREEN

Countrywide



FINANCIAL AND SUPPORT SERVICES

Full Maintenance Leasing Treasury

Warranty Credit Life

Vehicle Insurance

CMH Finance

CMH Insurance

CMH Carshop



CMH RECREATIONAL PRODUCTS

Randburg

BOARD OF DIRECTORS

JOHN EDWARDS

CA (SA)

Independent non-executive chairman

Age: 78

Board appointment: 2002

Member of remuneration committee

JEBB McINTOSH

CA (SA)

Chief executive officer

Age: 68

Board appointment: 1976

Member of social, ethics and transformation committee

ZEE CELE

BCom, Postgrad Dip Tax, MAcc (Tax) Independent non-executive

Age: 61

Board appointment: 2007

Member of audit committee Member of social, ethics and transformation committee

MARK CONWAY

CA (SA) Executive

Age: 58

Board appointment: 2000

Member of social, ethics and transformation committee Franchise director for various motor retail divisions, Marine and Leisure and British Motor Distributors

JAMES DIXON

CA (SA)

Independent non-executive

Age: 62

Board appointment: 2010

Chairman of audit committee











STUART JACKSON

BCom (Hons) (Tax Law), CA (SA) Financial director

Age: 61

Board appointment: 1986

DINEO MOLEFE

Masters in International Accounting, CA (SA) Independent non-executive

Age: 36

Board appointment: 2011

Member of audit committee

NONZUKISO SIYOTULA

CA (SA),CIMA (UK), MBA Independent non-executive

Age: 29

Board appointment: 2014

MALDWYN ZIMMERMAN

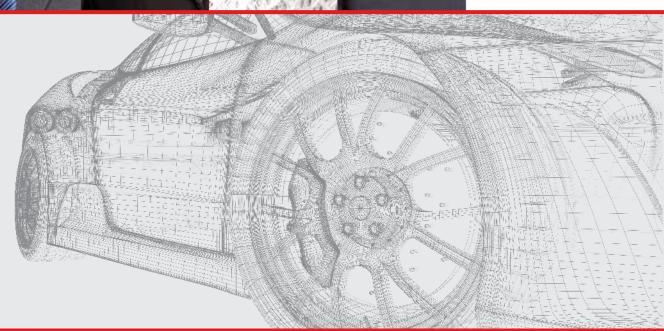
Non-executive

Age: 79

Board appointment: 1976

Chairman of remuneration committee





GROUP FIVE-YEAR STATISTICAL REVIEW

STATEMENT OF FINANCIAL POSITION	ON	2014	Restated 2013	Restated 2012	2011	2010
Borrowings to total assets	(%)	24,2	22,6	23,2	0,0	0,2
Borrowings to total equity	(%)	110,1	82,7	90,2	0,2	0,6
Current ratio	(ratio)	1,2	1,3	1,3	1,4	1,4
Acid-test ratio	(ratio)	0,6	0,7	0,7	0,7	0,8
Net asset value per share	(cents)	604	625	539	542	465
Total assets per employee	(R'000)	877	878	832	846	826

Notes: Figures presented for years prior to 2012 have not been restated in line with the changes in accounting policies reflected in note 34 to the financial statements.

STATEMENT OF COMPREHENSIVE INCO	2014	Restated 2013	2012	2011	2010	
Weighted average number of shares in issu	e ('000)	108 057	108 531	108 179	107 943	107 562
Headline earnings per share	(cents)	156,7	158,7	121,4	111,3	76,7
Basic earnings per share	(cents)	156,8	144,5	121,4	111,2	50,6
Dividends per share	(cents)	78,0	61,0	43,0	34,0	6,0
Dividend cover	(times)	2,0	2,6	2,8	3,3	12,8
Net interest cover	(times)	4,2	4,3	11,4	10,2	6,1
Number of employees		2 935	2 840	2 728	2 572	2 427
Revenue per employee	(R'000)	3 690	3 454	3 040	2 862	2 681
Operating profit on average total equity	(%)	51,4	45,9	34,7	36,8	22,7
Return on shareholders' funds	(%)	27,2	24,8	20,8	22,0	11,4

Notes: Figures presented for years prior to 2013 have not been restated in line with the changes in accounting policies reflected in note 34 to the financial statements.

DEFINITIONS

Acid-test ratio

Current assets less inventory divided by total current liabilities including short-term loans.

Basic earnings per share

Total profit attributable to equity holders divided by the weighted average number of shares in issue.

Current ratio

Current assets divided by current liabilities including short-term loans.

Dividend cover

Headline earnings per share divided by dividends paid per share.

Dividend yield

Dividends paid divided by the year-end share price on the JSE Limited.

Earnings yield

Headline earnings per share divided by the year-end share price on the JSE Limited.

Headline earnings per share

Total profit attributable to equity holders after excluding the impact, net of taxation, of goodwill impaired and profit/losses on disposal of plant and equipment, divided by the weighted average number of shares in issue.

Net interest cover

Operating profit before net finance costs divided by net finance costs.

Net asset value per share

Total equity divided by the number of shares in issue at year-

Return on shareholders' funds

Total profit attributable to equity holders of the Company divided by the average ordinary shareholders' equity during the year.

Revenue per employee

Revenue divided by the number of employees in service at year-end.

Weighted average number of shares in issue

The number of shares in issue at the beginning of the year adjusted for shares issued/repurchased during the year weighted on a time basis for the period during which the shares are in issue.

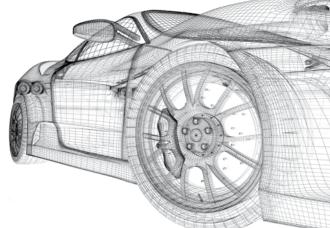
GROUP FIVE-YEAR FINANCIAL REVIEW

	2014	Restated 2013	Restated 2012	2011	2010
STATEMENT OF FINANCIAL POSITION	R'000	R'000	R'000	R'000	R'000
ASSETS					
Plant and equipment	74 803	68 803	58 537	58 565	64 493
Investments	_	_	_	187 271	166 037
Insurance receivable	18 039	1 074	2 445	_	_
Deferred taxation	46 643	45 707	49 964	55 287	49 896
Goodwill	74 972	74 972	89 972	89 972	89 972
Current assets	2 359 653	2 304 068	2 067 552	1 785 666	1 634 769
Total assets	2 574 110	2 494 624	2 268 470	2 176 761	2 005 167
EQUITY AND LIABILITIES					
Ordinary shareholders' equity	565 614	680 551	582 863	588 572	500 764
Non-controlling interest	112	120	266	(2 563)	(818)
Borrowings	622 962	563 116	525 768	986	3 169
Advance from non-controlling shareholders					
of subsidiaries	4 193	11 193	15 952	176 162	208 944
Assurance funds	-	_	-	13 137	14 766
Insurance payable	2 156	2 608	2 746	-	_
Lease liabilities	99 003	106 573	111 167	110 176	98 079
Other current liabilities	1 280 070	1 130 463	1 029 708	1 290 291	1 180 263
Total equity and liabilities	2 574 110	2 494 624	2 268 470	2 176 761	2 005 167

Note: Figures presented for years prior to 2012 have not been restated in line with the changes in accounting policies reflected in note 34 to the financial statements.

STATEMENT OF COMPREHENSIVE INCOME	2014 R'000	Restated 2013 R'000	2012 R'000	2011 R'000	2010 R'000
Revenue Operating profit to revenue (%)	10 831 384	9 808 733	8 293 728	7 362 224	6 507 518
	3,0	3,0	2,6	2,7	1,7
Operating profit Net finance costs	320 224	289 827	217 124	199 992	108 103
	(75 547)	(67 333)	(19 110)	(19 517)	(17 734)
Profit before taxation Tax expense	244 677	222 494	198 014	180 475	90 369
	(75 245)	(65 680)	(53 868)	(50 139)	(35 586)
Total profit	169 432	156 814	144 146	130 336	54 783
Non-controlling interest	8	(4)	(12 849)	(10 305)	(344)
Attributable profit	169 440	156 810	131 297	120 031	54 439
Dividends	(85 026)	(66 202)	(46 513)	(36 703)	(6 457)
Retained earnings	84 414	90 608	84 784	83 328	47 982

Note: Figures presented for years prior to 2013 have not been restated in line with the changes in accounting policies reflected in note 34 to the financial statements.



GROUP OPERATIONS

RETAIL MOTOR DEALERSHIPS









FRANCHISE

OPERATING LOCATIONS

Bryanston, Cape Town, Hatfield, Pretoria East, Tygervalley, Umhlanga Rocks, West Rand

EMPLOYEES

SENIOR MANAGEMENT

Volvo

255

S Atkinson (franchise manager), A Bell, W Edgar, O Fourie, D Gray, N Kelly, M Macpherson, C Pienaar

Land Rover

Cape Town, Pretoria, Pretoria East, Umhlanga Rocks

92

S Atkinson (franchise manager), W Ellis, D Gray, P van Niekerk, E Vorster

Jaguar

Cape Town, Pretoria East, Umhlanga Rocks

28

S Atkinson (franchise manager), W Ellis, D Gray, P van Niekerk

Mitsubishi

Menlyn

18

S Atkinson (franchise manager), P Voges















FRANCHISE

OPERATING LOCATIONS

Hatfield, The Glen Menlyn, Pinetown

EMPLOYEES

SENIOR MANAGEMENT

Honda

136

J Grant, D Grobler, D Pepperell C Thirion, J van der Linde, C Webber (franchise manager) Ford, Mazda

Durban, Bluff, Umhlanga Rocks, Pretoria, Gezina, Hatfield, Randburg

354

M Britz, M Buck, P Gething, K Kruger, T Morey (franchise manager), P Ras, R Spence, Z van Greuning, C Wainwright

General Motors

Boksburg, Constantia: West Rand, Umhlanga Rocks

163

M Conway (director), G Aspden, A Hughes, S Singleton, J van der Linde, G Williams

Mahindra, SsangYong

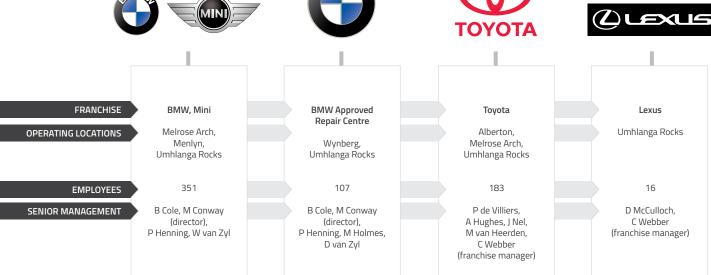
Menlyn

18

S Atkinson (franchise manager), P Voges

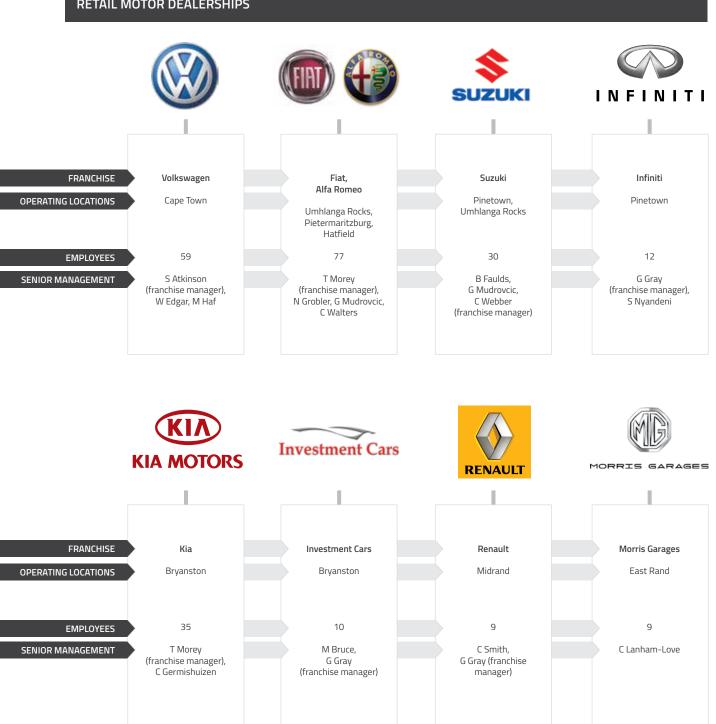






GROUP OPERATIONS continued

RETAIL MOTOR DEALERSHIPS





FINANCIAL AND SUPPORT SERVICES









Carshop. co.za

FRANCHISE

OPERATING LOCATIONS

EMPLOYEES

SENIOR MANAGEMENT

CMH Finance, CMH Insurance, CMH IT, CMH Carshop

All Group operations

JP de Bruyn, C Downs, S Eloff, K Fonseca, A Julius, G Liebenberg, M Mansoor, R Margach, C Massey-Hicks, R Minnaar, V Naidoo, E Utermark

CAR HIRE



DISTRIBUTION AND FRANCHISING









MARINE AND LEISURE





FRANCHISE

OPERATING

LOCATIONS

EMPLOYEES

MANAGEMENT

SENIOR

First Car Rental

Airports

OR Tambo (Johannesburg), King Shaka International (Durban), Port Elizabeth, East London, George, Cape Town, Bloemfontein, Nelspruit, Kimberley, Upington, Richards Bay, Lanseria, Pietermaritzburg, Mthatha

Other

Durban, Cape Town central, Pomona, Randburg, Braamfontein, Sandton, Centurion, Midrand, Polokwane, Pretoria, Stellenbosch, Rustenburg, Boksburg, Pinetown, Bellville, Roodepoort, Menlyn, Umhlanga Ridge, Witbank, Rondebosch, Southbroom, Klerksdorp

368

Executive committee B Barritt (managing director), U Crouse, R McKay, A Nel, M Storey, B Troeberg

Other senior management C Ault, S Duriex, V Govender, L Hall, R Imray, S Marshall, C McWilliams, C Reid, C Saayman, M Voges, K Werth

Bonerts, National Workshop Equipment, CMH Green, British Motor Distributors

Bonerts: Johannesburg National Workshop Equipment: Pinetown CMH Green: Countrywide British Motor Distributors: Durban, Randburg

85

Senior management C Lanham-Love, R Margach, S McCulloch, A Sumares, G Thomas


CMH Marine and Leisure

Randburg

28

Senior management A Hughes, C Lanham-Love

REPORT OF THE CHIEF EXECUTIVE OFFICER





Given the economic background, I am pleased with the results achieved by the Group. Off revenue which exceeded the R10 billion level for the first time, the Group reported a 10,5% increase in operating profit, and a 3% margin on revenue.

It gives me pleasure to present my report on the activities of the Group during the year ended 28 February 2014.

The year began in a positive mood, with consumer confidence at the relatively high levels recorded in the latter months of 2012. However, testing times began with the prolonged strike in both the motor manufacturing and the motor component sectors. These impacted negatively on production for a three-month period. The continual fuel price increases, the currency collapse in November/December, and the interest rate hike in January 2014 have precipitated a fall in consumer confidence to levels last seen in October 2010. Higher levels of household debt, and consequent falling vehicle affordability, have increased the pressure in an already competitive and testing economy.

Given this background, I am pleased with the results achieved by the Group. Off revenue which exceeded the R10 billion level for the first time, the Group reported a 10,5% increase in operating profit, and a 3% margin on revenue.

FINANCIAL OVERVIEW

Group revenue increased by 10% to R10,8 billion, with the retail motor, car hire and financial services segments reporting real growth. Despite the revenue growth and the knock-on effect on variable expenses, total selling and administration expenses rose a modest 7,3%. Expansion of the car hire fleet, coupled with the January 2014 prime rate hike, caused net finance costs to increase by 12,2%.

Within the segments, the 10,7% decline in retail motor profit before taxation was more than offset by the improvements in car hire, marine and leisure, and financial services.


After eliminating the cost of goodwill impaired last year, headline earnings reflected a decline of 1,3%, to R169,3 million. Although disappointing, this still represents a creditable 27,2% return on shareholders' funds.

In October 2013 the Board announced that it intended to utilise some of its surplus cash to effect an offer to shareholders to voluntarily submit for repurchase all or a portion of their shares. The exercise was completed in February 2014, and resulted in the Company repurchasing 15,4 million shares at R13 each, a total outlay of R200,2 million excluding costs. Despite this negative cash flow, and the payment of dividends totalling R85,0 million, the Group ended the year with cash resources of R308,4 million. The 14,0% reduction in shares in issue will have the effect of enhancing earnings and dividends per share in future periods.

The assets and liabilities levels, as recorded in the statement of financial position, remain substantially unchanged from last year. The Group is soundly positioned, with the only interest-bearing borrowings being of a short-term nature, aligned with the value of the car hire fleet.

During the year a number of changes in accounting policies were effected. These were triggered principally by accounting statement changes and, to a lesser extent, by decision of the Board. Full details of the changes, and the impact on the financial statements, are contained in the notes to the financial statements.

Total dividends declared during the year were 78 cents per share, up 27,9% on the previous year. The relatively unchanged level of headline earnings and continued liquidity



have enabled the Board to declare a dividend of 50 cents per share, payable in June 2014.

OPERATIONAL OVERVIEW

The Group's management style remains one of decentralised operating and marketing complemented by centralised cash flow monitoring, accounting controls and internal audit. Remuneration of management and staff is linked to performance benchmarks, all of which are closely monitored using internally-generated measurements, and peer group review. The Group operates in sectors which produce very low margins, so tight control over expenses and cash flow is vital to success.

An important challenge is ensuring that Group staff has the commitment, training and integrity to provide the level of skill and expertise expected by both the manufacturers that we represent, and our customers. Staff training is a priority. During the year over 1 000 managers and staff completed 25 750 training modules in the areas of sales, deal-closing, and customer support and follow-up. In the technical areas, 101 apprentices were enrolled in various levels of training. Of these, 11 qualified as artisans and have been enrolled on further product-specific training programmes conducted by various motor manufacturers. Non-technical training was provided to 74 staff members, all from previouslydisadvantaged backgrounds, in the areas of workshop reception and finance and insurance. A second challenge is to retain, develop and promote the staff who have completed their training. Once they are qualified and have a few years of work experience, these staff members, and especially those from previously-disadvantaged backgrounds, are valuable workplace assets and are continually approached with lucrative job offers. Unfortunately, technical training support from Merseta was reduced during 2013, and has now been stopped. This decision will adversely affect the Group's ability to achieve its projected training targets.

The Group as a whole has retained its B-BBEE status as a level 4 contributor, and the car hire division, measured separately, as a level 3 contributor. The implementation of a revised and considerably more challenging scorecard has been delayed until 2015. This means that both the Group

and the car hire division should retain their status during the year ahead, but thereafter will be severely down-rated as the proposed targets will be near impossible to attain in the short/medium term.

Motor retail

In line with the national market in respect of the franchises which the Group represents, only marginal growth in new passenger and light commercial unit sales was achieved during the year. In the used vehicle market, the Group recorded growth of 4% against an estimated national market decline of 5%.

Whilst the majority of branches returned excellent results, the overall picture was spoilt by disappointing, albeit predictable, losses in others.

One of the strengths of the Group is that it represents a wide range of motor manufacturers. This provides a measure of protection against the fluctuating fortunes of these manufacturers. Nevertheless, the decline of a particular manufacturer does negatively impact on Group results. During the year the Group suffered losses in its once-profitable Peugeot dealerships, and was forced to close four outlets. The staff, lease and other unavoidable costs have been fully accounted for, and will eliminate losses in the year ahead.

There are two principal growth paths in the retail motor industry – by acquisition, or by developing "green-field" dealerships. The former is difficult to achieve because the majority of desirable targets are held by big motor groups like ourselves and are rarely offered for sale. If and when they are available, they command high premiums over their net asset value. Consequently, the Group has, over the past two years, invested in establishing new dealerships, usually in competition with developed dealers in the vicinity and often representing less popular vehicle brands. These investments are not without attendant risks. A dealership infrastructure is high, particularly in terms of staff and lease commitments, and the break-even volumes can take a considerable time to achieve. In the interim, trading losses must be absorbed. Management's task is to continuously assess performance against budget and to terminate those operations that show no realistic chance of future profitability. During the year

REPORT OF THE CHIEF EXECUTIVE OFFICER continued

under review a number of new investments were made and they, predictably, incurred start-up losses.

The environment remained extremely competitive, especially in the lower value segments, as manufacturers struggled to maintain their share of a declining market. The intense competition forced them to once again contain increases to rates which were below inflation. At dealer level the competition manifested in pressure to maintain higher than optimum inventory levels and to conclude sales at reduced margins.

The MG/Maxus range produced disappointing results, both at importer/distributor and retail level. Significant delays in the production of the new range of smaller and higher-volume MG models has meant that the businesses have not been able to cover overheads with the low volume of sales of the current product. Management is assessing its options regarding the future of this venture, particularly in light of the recent currency deterioration.

The Group's workshops and parts departments produced outstanding results, increasing profitability by 41% and 8% respectively. These departments produce the stable and dependable base on which all successful dealerships are founded, and their continued growth is comforting.

Customer service levels at each dealership are measured monthly, both internally and by independent manufacturer representatives. It is a constant challenge to maintain best-in-class standards in the face of ever-increasing demands of customers.

The Group's web-based Carshop brand has been identified as a stand-alone business, and will market both Group and externally-sourced vehicles.

The ill-conceived billing system designed for the Gauteng toll roads is proving to be unworkable in a dealership environment. Accounts are received for vehicles long since sold and for usage prior to the dealerships trading in used vehicles. This occurs, in part, because the toll system is linked to an already-flawed eNaTis system containing inaccurate vehicle ownership information. Attempts to have invoices redirected to correct owners are met with no response from an obviously overloaded Sanral billings department. I hope that the inefficiencies highlighted since the opening of these toll roads will prompt a rethink by the appropriate authorities.

Car hire

Over the last six years, since its rebranding in 2008, this division has recorded a remarkable 25% compound growth in profit. This is testament to the sound management team under the leadership of Bruce Barritt, and adherence to the core principle that consistently good customer service will build a loyal customer base. The First Car Rental brand is the country's largest car rental brand that is not linked to an

international brand. Operating from 40 locations including all major airports, the division has a state-of-the-art web-based marketing and reservations system providing a user-friendly customer interface. To reduce vehicle damage repair costs and turnaround times, the division has opened its own panel shop in Cape Town, and a second is planned for the Kempton Park depot. I expect continued growth in the years ahead.

Marine and leisure

Management's decision to close the retail outlet in Randburg has proved correct. The business has been restructured to concentrate on import and distribution, and the product range has been trimmed to those lines which have historically delivered profitable volumes. During the six months to 31 August 2013, the division recorded a trading loss of R1,8 million, whilst the second half produced a profit of R1,1 million. I am confident that the restructured business will continue the second-half trend.

Financial services

This division comprises five insurance cells providing life, disability, retrenchment, and vehicle warranty cover, and two joint venture vehicle financing operations. Insurance premium income increased almost 200% during the year which bodes well for the continued success of these cells. I recorded last year that prior year losses in the finance joint ventures had been eliminated, and the result was a profit of R19,5 million, up from R5,0 million. This annuity-type income has the potential to record continued growth in the years ahead.

Environmental issues

The two principal environmental issues on which the Group has focused are the waterless car wash system and energy-saving measures. The car wash system is used at all Group outlets and numerous independent locations. At year-end, 400 of these water-saving systems were in operation, up from 205 in 2012, and 107 in 2011.

Car dealership showrooms are notoriously high energy consumers. However, with the introduction of relatively simple energy-efficient technology and automation devices, consumption has been reduced by up to 46%. The Group efforts were recognised at the recent Eskom eta Awards function where a special award was received for the success of the Lyndhurst BMW dealership project.

PROSPECTS

Recent economic data releases indicate the economy is heading for a period of consolidation and slower economic growth. Real disposable income of the majority of households has not kept pace with inflation, and the anticipated interest rate hikes will only worsen the position. Continued strike action is worrying. Only when the country can develop a stable work force, operating at peak efficiency and with reasonable salary expectations, will companies be able to generate the profits required to foster expansion and further

job creation. Resolution of the recent electricity supply disruptions is a priority.

In the retail motor segment, I expect negative dealer vehicle sales growth in the year ahead. After a number of years of pleasing growth, I expect a period of consolidation. Following the devaluation of the rand it is inevitable that price increases will be effected. A number of relatively significant increases have already been announced and these are expected to continue.

The strategy within the Group is to maintain the profit levels of the historically successful operations, and to secure growth by elimination of the loss-makers. The rigorous evaluation of sub-performing branches started during the second half of 2013 and progress has been encouraging. The expected new vehicle price increases will widen the gap between new and used vehicles and create opportunities for growth in that market.

As mentioned earlier, the marine and leisure division is well on the way to recovery, and continued growth is expected from car hire, financial services and parts/workshop departments.

The Group has a strong and experienced management team which embraces the challenge of growing earnings in what threatens to be a difficult trading environment.

CHANGES IN DIRECTORATE

During October 2013, Maldwyn Zimmerman announced his retirement as chairman of the Group. He has headed the Group since its inception in 1976 and during its listing in 1987. I take this opportunity to thank Maldwyn for his invaluable contribution and wise council over an extended period.

John Edwards was elected as Maldwyn's successor. He has a long association with the Group, having been appointed to the Board in 2002. John has, over the years, served as chairman of the audit and risk assessment committee and remuneration committee, and in recent years acted as lead independent director. He brings with him a wealth of professional and business leadership experience, and I look forward to working with him during his tenure.

Vusi Khanyile, chairman of Thebe Investment Corporation, resigned in January 2014 and his position was filled by Zukie Siyotula.

ACKNOWLEDGEMENTS

I express my appreciation to the Group's trading partners, particularly the motor manufacturers and finance houses. Their continued support and participation in partnership with the Group is an important ingredient in its success.

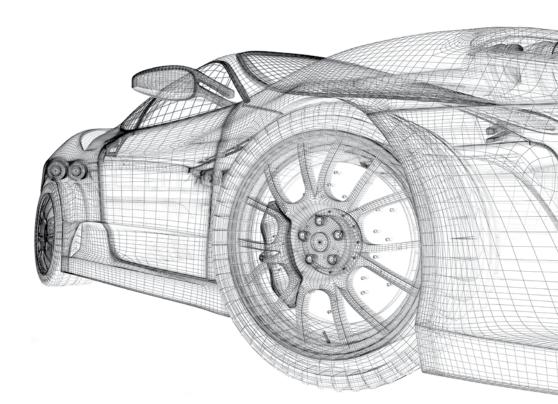
My thanks are extended to all the staff, and especially the executive committee, for their ongoing commitment and support. I believe that the expertise and experience which they collectively bring to our deliberations is unrivalled in the industry.

Finally, the non-executive directors provide guidance and a sounding-board on many issues from strategy planning to corporate governance. I acknowledge their valuable input.

JD McIntosh

Chief executive officer

16 April 2014



CORPORATE GOVERNANCE

KING I	II: AN O	VERVIEW
KEY		✓ Compliant # Partially compliant ? Under review
1	ETHIC	AL LEADERSHIP AND CORPORATE CITIZENSHIP
1.1	V	Effective leadership based on an ethical foundation
1.2	V	Responsible corporate citizen
1.3	~	Effective management of Group's ethics
2.	BOAR	DS AND DIRECTORS
2.1	>	The Board is the focal point for and custodian of corporate governance
2.2	~	Strategy, risk, performance and sustainability are inseparable
2.3	~	Effective leadership based on an ethical foundation
2.4	/	Responsible corporate citizen
2.5	/	Effective management of Group's ethics
2.6	~	Effective and independent audit committee
2.7	~	The Board is responsible for the governance of risk and setting levels of risk tolerance
2.8	/	The Board is responsible for information technology (IT) governance
2.9	~	The Board ensures that the Group complies with relevant laws
2.10	~	Effective risk-based internal audit
2.11	V	Appreciation that stakeholders' perceptions affect the Group's reputation
2.12	~	Ensures the integrity of the Group's integrated report
2.13	V	Assessment of the effectiveness of the Group's system of internal controls
2.14	~	Directors act in the best interests of the Group
2.15	~	Consideration of business rescue proceedings and other turnaround mechanisms
2.16	~	The chairman of the Board is an independent non-executive director
2.17	~	Appoints chief executive officer and establishes framework for the delegation of authority
2.18	~	The Board comprises a balance of power, with a majority of non-executive directors who are independent
2.19	~	Directors are appointed through a formal process
2.20	?	Formal induction and ongoing training of directors is conducted (note 1)
2.21	/	The Board is assisted by a competent, suitably qualified and experienced company secretary
2.22	~	Annual performance evaluations of the Board, its committees and the individual directors
2.23	~	Appointment and delegation of certain functions to well-structured committees
2.24	/	An agreed governance framework between the Group and its subsidiary Boards is in place
2.25	/	Directors and executives are fairly and responsibly remunerated
2.26	#	Remuneration of directors and senior executives is disclosed (note 2)
2.27	V	The Group's remuneration policy is approved by its shareholders
3.	AUDIT	COMMITTEE
3.1	V	Effective and independent
3.2	V	Suitably skilled and experienced independent non-executive directors
3.3	V	Chaired by an independent non-executive director
3.4	V	Oversees integrated reporting
3.5	V	A combined assurance model is applied to provide a co-ordinated approach
3.6	V	Satisfies itself of the expertise, resources and experience of the Group's finance function
3.7	/	Oversees internal audit
3.8	V	Integral to the risk management process
3.9	V	Recommends the appointment of the external auditor and oversees the external audit process
3.10	V	Reports to the Board and shareholders on how it has discharged its duties

KING I	II: AN O	VERVIEW
4.	GOVER	RNANCE OF RISK
4.1	~	The Board is responsible for the governance of risk
4.2	V	The Board is responsible for determining the levels of risk tolerance
4.3	V	The risk committee assists the Board in carrying out its risk responsibilities
4.4	V	The Board delegates the risk management plan to management
4.5	~	The Board ensures that risk assessments are performed on a continual basis
4.6	V	Frameworks and methodologies are implemented to increase the probability of anticipating unpredictable risks
4.7	V	Management considers and implements appropriate risk responses
4.8	~	The Board ensures continual risk monitoring by management
4.9	V	The Board receives assurance of the effectiveness of the risk management process
4.10	V	Complete, timely, relevant, accurate and accessible risk disclosure to stakeholders
5.	THE G	OVERNANCE OF INFORMATION TECHNOLOGY
5.1	V	The Board is responsible for information technology (IT) governance
5.2	V	IT is aligned with the performance and sustainability objectives of the Group
5.3	~	Management is responsible for the implementation of an IT governance framework
5.4	V	The Board monitors and evaluates significant IT investments and expenditure
5.5	V	IT is an integral part of the Group's risk management
5.6	V	IT assets are managed effectively
5.7	V	The audit and risk committee assists the Board in carrying out its IT responsibilities
6.	COMP	LIANCE WITH LAWS, RULES, CODES AND STANDARDS
6.1	V	The Board ensures that the Group complies with relevant laws
6.2	~	The Board and each individual director has a working understanding of the effect of applicable laws, rules, codes and standards on the Group
6.3	V	Compliance risk forms an integral part of the Group's risk management process
6.4	V	The Board has delegated to management the implementation of an effective framework and processes
7.	INTER	NAL AUDIT
7.1	V	Effective risk-based internal audit
7.2	V	Internal audit follows a risk-based approach to its plan
7.3	V	Written assessment of the effectiveness of the Group's system of internal controls and risk management
7.4	#	Audit committee is responsible for overseeing internal audit (note 3)
7.5	V	Internal audit is strategically positioned to achieve its objectives
8.	GOVER	RNING STAKEHOLDER RELATIONSHIPS
8.1	V	Appreciation that stakeholders' perceptions affect the Group's reputation
8.2	V	Management proactively deals with stakeholder relationships
8.3	V	There is an appropriate balance amongst the Group's various stakeholder groupings
8.4	~	Equitable treatment of stakeholders
8.5	V	Transparent and effective communication to stakeholders to build their trust and confidence
8.6	V	Disputes are resolved as effectively, efficiently and expeditiously as possible
9.	INTEG	RATED REPORTING AND DISCLOSURE
9.1	V	The Board ensures the integrity of the Group's integrated report
9.2	V	Sustainability reporting and disclosure is integrated with the Group's financial reporting
9.3	#	Sustainability reporting and disclosure is independently assured (note 4)

NOTES

- 1. Induction of directors is not conducted through formal processes. This has not been necessary to date as new appointees have been familiar with the Group's operations, business environment and sustainability issues. Consideration will be given to an induction programme for future appointees.
- 2. The remuneration of the three most highly-paid employees who are not directors has not been disclosed. The Board believes that such information is private to the individuals concerned, sensitive to peer review, and adds no value to stakeholders. The Board confirms that no such employee earns in excess of the executive directors.
- 3. The internal audit function is not subjected to an independent quality review as the Board does not believe this will add value.
- 4. Systems for the measurement and monitoring of various sustainability issues have been implemented. Sustainability reporting is not independently assured as the Board does not believe this will add value.

CORPORATE GOVERNANCE continued

BACKGROUND

The King Code of Governance for South Africa 2009 ("King III") became effective on 1 March 2010. In terms of the JSE Limited Listings Requirements, the Group is required to report in line with the principles of King III.

The Board of directors ("the Board") of Combined Motor Holdings Limited ("CMH") is fully committed to business integrity, fairness, transparency and accountability in all its activities. To this end the Board subscribes to high standards of corporate governance in all aspects of the business and to the ongoing development and implementation of best business practices.

King III has adopted the "apply or explain" approach, which encourages consideration of how and whether the principles and recommendations can be applied. It is the duty of the Board to act in the best interests of CMH and its subsidiaries ("the Group") and, in following the "apply or explain" approach, the Board may decide that to follow a particular principle would not be in such best interests. The Group may apply an alternative practice, or decide that the principle adds no value due to the nature, size and scope of its operations, and still achieve the objective of the overreaching corporate governance principles. Where the cost of compliance is burdensome in terms of both time and direct cost, and there is a concern that the Board and management become focused on compliance issues at the expense of entrepreneurship, the Board has strived to achieve a balance which is appropriate to the Group. It is the duty of the Board to undertake risk for reward in order to increase the economic value of the Group. If the Board has an undue focus on compliance, the attention towards financial performance may be diluted.

The Board recognises that the ultimate compliance officers are the various stakeholders of the Group. They will, by their continued support or lack thereof, let the Board know whether they accept the Group's departure from a recommended practice. The Group aims to provide accurate, complete and reliable information in respect of financial and non-financial reporting through the strengthening of its overall control environment.

ETHICAL LEADERSHIP AND CORPORATE CITIZENSHIP

The Board recognises that good corporate governance emanates from effective, responsible leadership, which is characterised by the ethical values of responsibility, accountability, fairness and transparency.

To this end the Board has:

 accepted responsibility for ensuring that management activity cultivates a culture of ethical conduct and that the highest level of integrity permeates all aspects of the Group's business; and developed a Code of Ethics to provide guidance to all employees to ensure they act with uncompromising honesty and integrity. The Code is communicated to each employee at time of engagement, is reinforced at meetings of the executive committee ("Exco"), dealer principals and staff, and is posted on the Group's internal website. The Code aims to guide every level of the business in terms of expected behaviour and practices with reference to interaction with all material stakeholders. The Group's performance in this area is monitored by reference to the number of instances of unethical behaviour detected by management and the internal audit department, or reported via the outsourced, anonymous, toll-free hotline.

BOARDS AND DIRECTORS

Role

The role and responsibilities of the Board are set out in a charter which has been adopted and signed by each director. The Board recognises that its paramount responsibility is the positive performance of the Group in creating value. This value creation is designed to satisfy the legitimate interests and expectations of all stakeholders.

Function

King III imposes various specific responsibilities on the Board. The directors embrace these and acknowledge that the Board has primary responsibility for ensuring that:

Group strategy, risk, performance and sustainability are inseparable;

The Board plays a prominent role in the strategy development process and ensures that it is aligned with the purpose of the Group and its value drivers. Key performance indicators are identified in areas of finance and sustainability. Such indicators are clear and measurable and, if attained, result in profitable and sustainable results.

 it provides effective leadership based on an ethical foundation of responsibility, accountability, fairness and transparency;

The Board takes active measures to ensure that the Group's code of conduct is adhered to in all aspects of business.

 the Group is and is seen to be a responsible corporate citizen;

The Board is not merely responsible for the Group's financial bottom line, but for its performance within the triple context in which it operates: economic, social and environmental.

 the Group has an effective and independent audit and risk assessment committee;

Full details of the audit and risk assessment committee are provided on pages 23 and 24.

 the Board has an effective system for the governance of risk:

Whilst management has responsibility for the implementation of the risk management plan and for providing assurance to the Board in this regard, the Board ensures, through the audit and risk assessment committee, that risk monitoring is a continual process and that risk assessments are performed on an ongoing basis with appropriate risk responses.

In addition, the Board ensures that the frameworks are such that they increase the probability of anticipating unpredictable risks, and that appropriate risk disclosure is made to stakeholders.

 the Board understands and manages the risks, benefits and constraints of the information technology ("IT") department. These include the relevant structures, processes and mechanisms to enable IT to facilitate the achievement of the Group's strategic objectives;

Full details on IT governance are provided on page 27.

- the Group complies with applicable laws and considers adherence to non-binding rules, codes and standards;
- there is an effective risk-based internal audit function and an adequate system of internal controls;

Full details are provided on pages 27 and 28.

 there is an appreciation that stakeholders' perceptions affect the Group's reputation;

Whilst Exco is tasked with managing stakeholder relationships, the Board gives due consideration to the effect of stakeholder perceptions on the Group's reputation and strives to optimise the impact on various stakeholder groupings in its decision-making processes.

- the Board underpins the integrity of the Group's integrated report; and
- the Board and its members act in the best interests of the Group.

Leadership

The position of chairman is held by an independent non-executive director, JTM Edwards, whose role is clearly defined and separate from that of the chief executive officer ("CEO"), JD McIntosh.

Both the chairman and CEO provide leadership and guidance to the Board, encouraging deliberation on all matters requiring

the Board's attention, and obtaining optimum input from the other directors.

Composition

In line with the requirements of King III, the Board comprises a majority of non-executive directors, the majority of whom are independent. The current Board structure consists of nine directors, five of whom are independent non-executive, one non-executive, and three executive. The executive directors are all full-time salaried employees of the Group.

Three sub-committees, viz. audit and risk assessment, remuneration, and social, ethics and transformation, have been appointed to assist the Board in the discharge of its duties. The Board and its committees are currently constituted as follows:

MAIN BOARD

Independent non-executive directors

JTM Edwards (chairman)

LCZ Cele

JS Dixon

D Molefe

N Siyotula (appointed February 2014)

Non-executive director

M Zimmerman

Executive directors

JD McIntosh (chief executive officer)

SK Jackson (financial)

MPD Conway

Alternate director

JW Alderslade (alternate to N Siyotula and D Molefe)

Audit and risk assessment committee

JS Dixon (chairman)

LCZ Cele

D Molefe (appointed October 2013)

Remuneration committee

M Zimmerman (chairman)

JTM Edwards

Social, ethics and transformation committee

BWJ Barritt

LCZ Cele

MPD Conway

K Fonseca

R Margach

JD McIntosh

Other directors attend various committee meetings on an *ad hoc* basis, by invitation of the committee chairman.

CORPORATE GOVERNANCE continued

Directors

The non-executive directors come from diverse backgrounds in commerce and industry. They bring with them a wide range of experience, insight and independent judgement on issues of strategy, performance, resources, marketing and standards of conduct. Collectively they are ultimately responsible for the performance of the Group, its long-term sustainable growth and enhancement of shareholder value.

The Board is responsible for the appointment of the CEO and for providing input on the appointment of the financial director and other senior executives. The collective responsibilities of management vest in the CEO who bears ultimate responsibility for all management functions and duties.

All directors have unrestricted access to the chairman, CEO, financial director and company secretary. Directors are encouraged, at the reasonable cost of the Group, to seek independent, professional advice on all matters which they consider necessary. Meetings of the Board and its subcommittees are held at varying intervals during the year. The chairman and CEO encourage full and proper deliberation on all matters requiring the Board's attention and obtain optimum participation and input from all directors.

Attendance at meetings during the year under review, is tabled below.

Director appointment and tenure

Newly-appointed directors hold office until the next annual general meeting, at which time they retire and become eligible for re-election. After three years each of the directors is subject to retirement by rotation. The Board recommends re-

election by the shareholders after due consideration is given to the individual director's past attendance and performance.

Where the Board believes that it will benefit from the appointment of a new director with skills and expertise that will complement those of existing members, an ad hoc nominations committee will be formed. The committee will consider proposals and input from all directors before making a recommendation for approval by the Board.

Non-executive directors have no fixed term of employment. There is no formal process in terms of which new directors are inducted with the objective of maximising their understanding of the Group and enabling immediate input and decision-making. This has not been necessary as appointees to date have been familiar with Group operations. Consideration will be given to introducing an induction programme for future appointees.

There are no long-term contracts of service between the Group and any of the executive directors, and all are terminable after one month's written notice.

Independence assessment

Independent directors are those who are independent in fact and in the perception of a reasonably informed outsider. Independence reduces the possibility of conflict of interest and promotes objectivity. An evaluation of the independence of directors is conducted each year.

Five of the non-executive directors meet the independence criteria. By virtue of his personal indirect interest in CMH, M Zimmerman is not considered independent. Despite

ATTENDANCE AT MEETINGS DURING THE YEAR UNDER REVIEW									
Director	Full Board	Audit and risk assessment committee	Remuneration committee	Social, ethics and transformation committee	Executive committee				
LCZ Cele	2/3	2/2		1/2					
MPD Conway	3/3			2/2	5/5				
JS Dixon	3/3	2/2							
JTM Edwards	3/3	2/2	2/2						
SK Jackson	3/3		2/2*		5/5				
VP Khanyile	2/3		1/1	2/2					
JD McIntosh	3/3	2/2*	2/2*	2/2	5/5				
D Molefe	3/3	1/1*							
M Zimmerman	2/3		1/2						
JW Alderslade**		1/1*							

^{*} By invitation.

^{**} Alternate to N Siyotula and D Molefe.

being nominees of Thebe Investment Corporation ("TIC"), the Group's empowerment partner, N Siyotula and D Molefe do meet the independence criteria in terms of King III. TIC does not have the ability to control or significantly influence the Board, the directors' personal interest in the Group is less than 5% of issued shares, and is not material to their respective personal wealth.

Of the independent non-executive directors, JTM Edwards is approaching his twelth year in office, having been appointed in 2002. The Board has rigorously examined his position and, after due consideration and discussion with him, concluded that his long association with the Group has not impaired his independence.

Board charter

The Board is governed by a formal charter supported by relevant authority limits. The charter has been reviewed and amended where necessary to align with the King III requirements, and is updated periodically to incorporate developing best practice.

Board meetings

The Board has three scheduled meetings each year, and these are augmented when necessary with meetings held at short notice. Proceedings at meetings are directed by a formal agenda. The proposed agenda is circulated prior to the meeting to allow Board members sufficient opportunity to request additional agenda items.

In addition, a comprehensive board pack is distributed to all directors in advance of meetings to ensure they are properly informed and enable them to undertake meaningful discussion and effectively discharge their duties. These packs typically include:

- agenda;
- previous meeting minutes;
- documentation in support of all matters on the agenda;
- update on matters arising since the last Board meeting;
 and
- governance update to assist directors in remaining abreast of relevant legislation.

Performance assessment

In line with the requirements of King III the Group conducts a formal annual appraisal of the Board and its committees. Where deficiencies are identified, plans are immediately developed and implemented for the director concerned to acquire the necessary skills and/or to develop appropriate behavioural patterns.

Subsidiary boards of directors

When deliberating on matters pertaining to CMH, the Board is always mindful of the impact that decisions may have on subsidiaries. The Board recognises the fiduciary duties of the directors of subsidiaries who are not directors of CMH.

Directors' share dealings

The Board complies with the JSE Limited Listings Requirements in relation to restrictions on the trading of CMH's shares by directors and Exco members during the defined closed periods. Restrictions may also be placed on share dealings at other times if the Group is involved in corporate activity or sensitive negotiations. The company secretary notifies all directors and Exco members prior to the commencement of the closed trading periods, which commence 15 days before the half-year and year-end, and end on the date the respective results are published. Details of directors' share dealings are disclosed to the listings division of the JSE Limited and communicated through its electronic news service, SENS. There is a process in place in terms of the JSE Limited Listings Requirements for directors to obtain prior clearance before dealing in the Company's shares. All transactions are conducted at the ruling market price on the JSE Limited.

Directors' interests in contracts

In addition to a formal annual disclosure process, directors are required to make ongoing disclosures of any interests in contracts. The interests of directors in contracts is disclosed in note 29 to the attached financial statements.

Executive directors are not permitted to hold non-executive directorships in any outside companies, except personal interest companies and non-profit companies.

Directors' shareholdings are recorded on page 80.

Succession

The Board holds the responsibility to ensure adequate succession planning for all main Board directors, committees and members of Exco. It is appreciated that advanced planning is the key to succession, and due consideration is given to this on an ongoing basis.

COMPANY SECRETARY

The company secretary is appointed by the Board in compliance with the Companies Act and the JSE Limited Listings Requirements. The appointee is not a director of the Company, but provides the Board with guidance on discharging its responsibilities, and advice on matters of ethics and corporate governance. All dealings between the Board and the company secretary are on an arm's-length basis.

CORPORATE GOVERNANCE continued

K Fonseca CA (SA) was appointed company secretary on 27 May 2010. She is a qualified chartered accountant with 14 years' post-graduate experience, of which eight years have been with the Group. The Board considers her to be suitably qualified and experienced.

In considering her level of competence the Board has reviewed the:

- timing and frequency of meetings of the Board and its various sub-committees;
- timing and content of agendas and supplementary information provided for each meeting;
- timeous distribution and accurate content of minutes of meetings;
- dissemination of financial, share trading and other information to the JSE Limited for release on SENS;
- update of statutory information in the Company's records and submission to the Companies and Intellectual Property Commission; and
- quality and frequency of interaction with Board and executive committee members.

The Board has concluded that she has executed her responsibilities with the required level of competency. The Certification by the Company Secretary is recorded on page 34.

MAIN BOARD COMMITTEES

The main Board has delegated specific responsibilities to Board committees, each with its own charter that defines its powers and duties. The committees review their charters on an annual basis. The audit and risk committee is chaired by an independent non-executive director, and the remuneration committee by a non-executive director.

The Board committees meet independently and provide feedback to the main Board through their chairpersons. In addition, the minutes of all committee meetings are included in the main board packs and all directors are given the opportunity to raise any questions or concerns arising from these minutes.

The composition of these committees as well as changes thereto during the current year are reflected earlier in this report.

Remuneration committee

Members:

- M Zimmerman (non-executive) chairman
- JTM Edwards (independent non-executive)
- VP Khanyile (independent non-executive)
 (appointed May 2013, resigned January 2014)

Following the resignation of VP Khanyile in January 2014, the remuneration committee comprises two non-executive directors, one of whom is an independent director. This is not in compliance with King III, which recommends a majority of independent directors. The Board is satisfied that the committee, as presently constituted, is adequate to perform its functions. This decision will be reviewed on a regular basis.

Attendance at meetings is recorded on page 20. The committee is charged with the responsibility of ensuring that the Group has a transparent procedure for developing policies on executive remuneration and determining remuneration packages of individual directors and senior executives within agreed terms of reference and within the framework of good corporate governance. Such packages are designed to ensure that executives are fairly and appropriately remunerated for their contribution to the operating and financial performance of the Group, and the value created over the long term. The committee aims to promote a culture that supports enterprise and innovation with an appropriate mix of short-term and long-term performance-related rewards that are fair and challenging.

Remuneration report

The Group's remuneration report, as recorded below, will be tabled at the annual general meeting for a non-binding advisory vote. This vote will enable shareholders to express their views on the Group's remuneration policies adopted, and on their implementation.

Elements of executive remuneration

The remuneration of executive directors and Exco members comprises the following four principal elements:

- base salary;
- annual performance-related awards;
- share incentive awards; and
- other benefits.

The committee seeks to ensure an appropriate balance between the fixed and performance-related elements of remuneration, and between those aspects of the package aligned to short-term financial performance and those linked to longer-term shareholder value creation. The policy relating to each component of remuneration is summarised below:

Base salary

The base salary of each executive is subject to annual review and is set to be responsible and competitive with reference to external market practice in similar companies which are comparable in terms of size, market sector and business complexity. Group performance, individual performance and changes in responsibilities are also taken into account when determining annual base salaries.

Annual performance-related awards

All executives are eligible to receive a performance-related annual award. The award is partly contractual and partly noncontractual, and is not pensionable. The committee reviews awards annually and determines the level of the award based on performance criteria set at the start of the performance period. In respect of executive directors, the criteria are based on overall Group performance in terms of earnings growth, return on shareholders' funds, attainment of Black Economic Empowerment targets and cash flow generation. At Exco level the criteria are closely aligned to those areas which each member has the ability to affect and control. These include divisional operating profit, working capital management and performance against manufacturer targets, and take into account the overall level of accountability assigned to each Exco member.

Share incentive schemes

Three long-term incentive plans have been approved by shareholders. Participation in the schemes by executives is based on criteria set by the committee. The schemes embody the following elements:

Share Appreciation Rights ("SAR") Scheme

Selected participants receive periodic grants of SARs, which are conditional rights to receive CMH shares equal in value to the difference between the exercise price and the grant price. Vesting of rights is subject to performance conditions. The performance conditions and performance period are determined by the committee in respect of each new grant of rights.

The targets and measuring terms relating to each issue are detailed in the letter of grant. After vesting, the rights will become exercisable. Upon exercise by a participant, the relevant employer subsidiary will settle the value representing the difference between the exercise price and the grant price by delivering CMH shares that will constitute a fresh issue or be purchased on the open market or, as a fall-back provision only, by settling the value in cash.

Details of SARs granted to employees to date are reflected in note 13 to the financial statements. On 1 June 2013, 1 170 000 SARs were awarded, bringing the total number awarded to date to 5 670 000. These may be exercised in equal instalments over three, four and five years of service. The first tranche of 1 043 000 rights vested during the year and were exercised by employees.

Forfeitable Share Plan ("FSP")

A FSP entails the free award of CMH shares subject to forfeiture and disposal restrictions until the expiry of the vesting period, intended to be over three to five years. Participants will have all shareholder rights (including voting and dividend rights) from the award date.

No FSP awards have been made.

Share Option Scheme

During October 2004 the Group granted twelve employees the option to acquire a total of 4 350 000 shares at R5,12 per share. All the options were exercised immediately and have now vested, but 2 262 000 (2013: 2 510 000) shares have not yet been taken up. No further grants will be made in terms of the scheme.

Retirement and medical aid

Executives participate in contributory retirement schemes, which provide retirement, death and disability benefits, and medical aid schemes.

Other benefits

Executives are entitled to a car allowance or the use of a fully-expensed vehicle, and reimbursement of reasonable business expenses.

Non-executive directors' fees

Directors' fees take into account the estimated time which a director is expected to dedicate to Group affairs, and the personal responsibility which the position entails. Fees are proposed by the remuneration committee in conjunction with the executive directors, and recommended by the Board for approval by shareholders.

Directors' emoluments

Directors' emoluments and participation in long-term incentive plans are recorded on pages 79 and 80.

Contrary to the requirements of King III, the emoluments of the three most highly-paid employees who are not directors of CMH have not been disclosed. The Board believes that this information is confidential to the employees concerned and adds no value to stakeholders. However, it confirms that no employee earned in excess of the executive directors.

Audit and risk assessment committee

Members:

- JS Dixon (independent non-executive) chairman
- LCZ Cele (independent non-executive)
- D Molefe (independent non-executive) (appointed October 2013)
- JTM Edwards (independent non-executive) (resigned October 2013)

The committee is vital to ensure, inter alia, the integrity of integrated reporting and internal controls, and identify and manage business risks. The members of the committee are elected annually at the annual general meeting from a list of suitable candidates presented by the Board. The committee performs its functions in terms of a written charter, which is reviewed annually and approved by the Board.

CORPORATE GOVERNANCE continued

The committee meets formally twice a year. Attendance details are recorded on page 20. In addition, the members meet at least twice annually with the external and internal auditors, without management's presence. In its deliberations the committee acts on behalf of CMH and each of its subsidiaries.

The qualifications of the committee members are disclosed on the inside back cover. The Board is satisfied that collectively the committee members have a sound knowledge and understanding of integrated reporting, internal financial controls, the external and internal audit process, corporate law, risk management and IT governance, and sustainability issues. Subject to approval by shareholders, the Board nominates the committee and its chairman, who is a person able to lead constructive dialogue with Group executives, the internal and external auditors, and Board members. The chairman is present at the annual general meeting to answer questions on the committee's activities and matters within the scope of its responsibilities.

The role and functions of the committee, and the manner in which it has discharged its responsibilities, are as follows:

Oversee integrated reporting

- evaluate significant judgements and reporting decisions made by management, including changes in accounting policies and decisions requiring a significant element of judgement;
- be informed of any monitoring or enforcement actions and involved in management's response thereto;
- consider any evidence that comes to its attention that brings into question any previously-published Group information;
- review forward-looking statements of financial or sustainable information to ensure their credibility;
- review and comment on the annual and interim financial statements, accounting practices and internal financial controls; and
- review management's statement regarding the going concern status of the Group.

The committee has discharged this function by:

- taking appropriate steps to ensure that the financial statements are prepared in accordance with International Financial Reporting Standards, the SAICA Financial Reporting Guides, as issued by the Accounting Practices Committee, the Financial Pronouncements, as issued by the Financial Reporting Standards Council, and the Companies Act, 2008;
- considering and, when appropriate, making recommendations on internal financial control;

- dealing with concerns or complaints relating to accounting policies, internal audit and internal financial controls; and
- recommending to the Board that the financial statements and integrated report be approved, and that the Group's status as a going concern be confirmed.

Ensure that a combined assurance model is applied to promote a co-ordinated approach to assurance activities

The committee has satisfied itself that the combined assurance provided by internal and external assurance providers and management is sufficient to address significant risk areas within the Group and to ensure that suitable controls exist to mitigate and reduce these risks.

Satisfy itself of the expertise, resources and experience of the Group's finance function

The committee has evaluated and satisfied itself of the suitability of the expertise and experience of the financial director, SK Jackson, and the adequacy of resources and expertise of the finance department and its senior management.

Accept responsibility for overseeing of internal audit

The committee has satisfied itself that the Group's internal audit function is independent and has the necessary resources, budget, standing and authority within the Group to enable it to discharge its functions. The internal audit plan has been considered and approved, and areas of overlap between internal and external audit identified so as to optimise the combined assurance model.

There is regular communication between the committee chairman and the chief audit executive who also reports on its activities for the period at each committee meeting.

Accept responsibility for the Group's risk management function

Full details of the committee's role and function in this area are provided on pages 25 and 26.

Oversee the appointment of the external auditor and the external audit process

- recommend to shareholders the appointment, reappointment and removal of the external auditor;
- approve the external auditor's terms of engagement and remuneration;
- review, monitor and report on the external auditor's independence and objectivity;
- define, for Board approval, a policy addressing the nature, extent and terms under which the external auditor may perform non-audit services; and
- develop a process in terms of which the committee receives, and communicates to the Board, any notices of reportable irregularities reported by the external auditor.

The committee reviewed and approved the external audit plan and the external auditor's terms of engagement and remuneration. It is satisfied, after due consideration, that the external auditor is independent of the Group, and able to express an objective opinion. The re-appointment of PricewaterhouseCoopers, and the lead partner, SF Randelhoff, were reviewed and recommended for approval by shareholders at the forthcoming annual general meeting.

A formal report to shareholders by the chairman of the committee is set out on page 33.

Social, ethics and transformation committee

Members:

- VP Khanyile (independent non-executive) chairman (resigned January 2014)
- BWI Barritt (executive committee member)
- LCZ Cele (independent non-executive)
- MPD Conway (executive)
- K Fonseca (executive committee member)
- R Margach (manager: group aftersales)
- JD McIntosh (chief executive officer)

A charter was adopted with terms of reference that ensure that the Group performs its duties in terms of the Companies Act, 2008, and King III.

In compliance with these regulations, the committee has endeavoured to monitor the Group's activities and level of compliance with relevant legislation and codes of best practice with regards to those issues recorded in Regulation 43(5) of the Companies Act Regulations, 2011. Attendance at meetings is reflected on page 20.

The committee is satisfied with the Group's progress during the year, and its plans for the year ahead. There were no matters of a material nature which the committee deemed necessary to bring to the attention of the Board.

A formal report to shareholders by a member of the committee is set out on page 34.

Executive committee

Assisting the CEO in the discharge of his overall responsibility for the day-to-day management of the Group is the Exco. Exco is comprised of the executive directors, JD McIntosh (CEO), SK Jackson (finance director) and MPD Conway, and the members listed on page 26.

The Exco members represent the key management of the Group. Their wide range of complementary skills, together with their years of experience in their particular fields of expertise, justify their selection to Exco. None of the members of Exco (other than the executive directors) has the individual

authority to exercise executive control over and management of the whole, or a significant portion, of the business and activities of the Company or the Group. Consequently the Board considers that they do not meet the Companies Act definition of "prescribed officers" and their remuneration is not individually recorded in this report. The Board confirms that no Exco member earns in excess of the executive directors.

THE GOVERNANCE OF RISK

The Board recognises the critical role of risk management in the Group and accepts responsibility for the governance of risk through formal processes which include the total system and process of risk management. The Group operates within an effective risk management framework in the normal course of its business. All material risks are identified, managed and mitigated to within acceptable levels, to enable sustainable growth of the Group.

The Board has assigned oversight of the Group's risk management function to the audit and risk assessment committee. The committee gives due consideration to the effectiveness of the risk management activities, the key risks facing the Group, and the responses identified to address them

Group management is responsible for designing, implementing and monitoring the risk management plan, and integrating it into the day-to-day activities. Whilst formal accountability to the Board lies with the CEO, it is appreciated that risk management requires an all-inclusive approach for effective operation. A systematic, documented, formal risk assessment is conducted annually. Potential risks are categorised firstly by "likelihood of occurrence" in the short and medium-term future, and then by "level of impact". Where possible, risks are quantified and tolerance levels set.

Risk review

The primary risks identified by the Group, and management's strategies to reduce the impact thereof, are as follows:

Financial risks

• full details of the Group's exposure to a variety of financial risks is disclosed on page 52.

Low economic growth

- rapid reduction of working capital assets
- close monitoring of accounts receivable levels and quality
- review of operation overheads and efficiencies
- maximise efforts to retain existing customers and attract new customers by the provision of good service and follow up

CORPORATE GOVERNANCE continued

Information technology

- appropriate disaster recovery and business continuity plans
- decentralisation of systems
- implementation of access controls and segregation of duties
- emphasis on IT security

Management succession

- identification of individuals within the Group for training and leadership focus
- mentoring members of Exco to be the Group's leaders of tomorrow
- extensive training programmes for lower management levels and technical staff

Key suppliers

- diversification of product range to reduce dependency on a single supplier
- development of good working relationships with principal suppliers

Business continuity

- diversification of business across many geographicallydispersed operating units
- wide range of key suppliers
- wide range of product offerings

Crime

- continual review of branch security
- strong internal financial controls
- established anti-hijacking measures
- anonymous, toll-free whistle-blowing facility for reporting of irregular activities
- gap analysis, being regular monitoring of actual profitability and working capital levels against budget

Legal compliance

- ongoing review of applicable legislation
- centralisation of selected specialist areas, eg. taxation and contracts, where compliance risk is high
- management awareness seminars on legislation amendments
- liaison with industry bodies on compliance issues

Insurance

The Group has in effect a comprehensive insurance policy administered by a reputable broker and underwritten by financially sound insurers. The principal areas of cover include:

- tangible assets fire and allied perils;
- business interruption;
- public and employers' liability;
- directors' and officers' liability;
- fidelity;
- business travel;
- motor fleet (subject to limits recorded below); and
- riot, strike and civil commotion.

In all instances, cover is subject to an excess which must be borne by the Group, and which is within the Group's tolerance limits.

Because of the perceived high cost: benefit assessment, the Group has no insurance cover in respect of "on-road" motor vehicle losses such as accident damage and theft. The low aggregation risk and the predictability of these losses mitigates against insurance, but full provision for potential losses is provided internally.

To-date, no material unexpected losses have occurred in respect of these uninsured risks.

Exco member	Function	Age	Years of service
SL Atkinson	Motor retail	53	19
BWJ Barritt	Car hire	55	14
JP de Bruyn	Customer finance and insurance	59	33
K Fonseca	Company secretary, chief audit executive	39	8
GP Gray	Motor retail	55	22
RJ Minnaar	Information technology	50	24
TH Morey	Motor retail	46	18
CG Webber	Motor retail	45	14

THE GOVERNANCE OF INFORMATION TECHNOLOGY

Information technology ("IT") is essential to manage the transactions, information and knowledge necessary to initiate and sustain the Group. It is an integral part of the business and fundamental to its support, sustainability and growth. The Board is responsible for IT governance, being the framework that supports effective and efficient management of IT resources to facilitate the achievement of the Group's strategic objectives. The IT strategy is integrated with the Group's strategic and business processes.

Management is responsible for the implementation of the structures, processes and mechanisms to execute the governance framework. This is performed with a view to minimise IT risk, deliver value, ensure business continuity and efficiently and cost-effectively manage IT resources.

The individual responsible for the IT department is appointed by the CEO. He is suitably qualified and experienced and, being a member of Exco, interacts regularly on IT matters with both the Board and executive management.

The Group has a relatively low level of investment in IT hardware, the majority of it related to desktop equipment and communications devices. All software programmes and the hosting thereof are outsourced and used in terms of software licence and operating agreements. The principal programmes utilised by the Group are in respect of:

- retail motor dealer management;
- car hire management;
- payroll;
- emails, SMSs and web-hosting; and
- various marketing initiatives.

Programme updates, amendments and protection are controlled by the outsourced providers. Adequate measures are in place to govern information security management and privacy. A comprehensive disaster recovery programme has been documented.

The audit and risk assessment committee ensures that IT risks are adequately addressed through its risk management, monitoring and assurance processes.

Terms and conditions of use have been formulated and communicated to all users in respect of the Group's website, electronic communications and email messaging.

COMPLIANCE WITH LAWS, RULES, CODES AND STANDARDS

The Board is responsible for the Group's compliance with applicable laws and with any non-binding rules, codes and standards with which the Group has elected to comply. The responsibilities include:

- identifying and advising the Group on existing and new legislation that is applicable to the Group's business;
- facilitating compliance with relevant legislation and assigning responsibility for areas of compliance;
- facilitating compliance with internal policies, rules, guidelines and procedures; and
- monitoring of compliance.

The internal audit department works closely with the Board in monitoring compliance. Where significant deviations are detected, immediate remedial action is taken. The Board is not aware of any material areas of non-compliance during the year under review.

INTERNAL AUDIT

It is the responsibility of the Board to establish and maintain an effective risk-based internal audit function. The key responsibility of internal audit is to perform the following functions:

- evaluate the Group's governance processes, including ethics;
- ensure that the Group's financial processes are designed to minimise the possibility of material misstatement of reported results;
- perform an objective assessment of the effectiveness of risk management and the overall internal control framework;
- analyse business processes and associated controls; and
- provide information regarding instances of fraud, corruption, unethical behaviour and irregularities.

As such the audit process needs to be dynamic and flexible to adapt to ever-changing business operational and assurance needs.

An internal audit charter, considered and recommended by the audit and risk assessment committee, has been defined and approved by the Board.

The Group's internal audit team pursues a risk-based approach rather than a compliance approach. The risk-based approach assesses whether the process intended to serve as a control is an appropriate risk measure, rather than merely evaluating whether procedures have been adhered to.

The internal audit function is independent of management, and the chief audit executive ("CAE") is appointed by and reports directly to the chairman of the audit and risk assessment committee.

Through this committee, internal audit provides assurance to the Board regarding the effectiveness of the Group's systems of internal control and risk management. This assurance

CORPORATE GOVERNANCE continued

covers financial, operational and compliance issues. The CAE attends all audit and risk assessment committee meetings and provides the committee with a written assessment of the effectiveness of the Group's systems of internal control and risk management. The committee evaluates the performance of the internal audit function. However, this function is not subjected to an independent quality review. The Board considers that such review will not add value.

The CAE is a member of Exco and has a standing invitation to attend, as an invitee, any other committee meetings. The audit and risk assessment committee is of the opinion that the CAE and the internal audit team have the appropriate competencies and resources to fulfil their obligations.

GOVERNING STAKEHOLDER RELATIONSHIPS

The Board recognises the important role it has to play as the ultimate custodian of the corporate reputation of the Group and its relationships with stakeholders. Whilst management is responsible for the implementation of the policies and processes relating to stakeholder engagement, the Board performs an oversight role in ensuring that there are no significant gaps between stakeholder perceptions and the performance of the Group.

The Board acknowledges the importance of proactive engagement with all of its stakeholders and, in this connection, strives to foster sound relationships between the Group and each stakeholder grouping. The identified stakeholder groups include:

- employees;
- shareholders and investors;
- banks and other vehicle finance houses;
- customers;
- suppliers; and
- industry bodies

The Board acknowledges that the main audience of this integrated report is shareholders and investors. Communication with these stakeholder groupings is primarily through formal means via the Group's website, the JSE stock exchange news service, the financial press (where this is required) and through the distribution of annual and interim reports.

Executive directors are accessible to investors, and regular meetings are held with shareholders, both current and prospective. In addition, invitations are extended to members of the Investment Analysts Society to attend results presentations to provide them with timeous and relevant information regarding financial performance and prospects. A summary of the Group's engagement with its various stakeholders is as follows:

Employees

- regular dialogue and communication sessions
- team-building exercises
- notice boards
- newsletters
- training and development sessions
- internet and email
- branch visits

Shareholders and investors

- presentation of results
- investor relations meetings
- annual and interim reports, SENS and profit announcements
- annual general meeting
- Group website

Banks and other vehicle finance houses

regular meetings with senior management

Customers

- interaction on dealership floors
- sales follow-up
- email and SMS

Suppliers

- daily communication with dealership staff
- periodic meetings with executive management

Industry bodies

regular update sessions

Executive management strives to ensure that disputes are resolved expeditiously and effectively in a cost-efficient manner.

INTEGRATED REPORTING AND DISCLOSURE

Integrated reporting means a holistic and integrated representation of performance in terms of both finances and sustainability. Key to the Group's long-term success is providing deliverables to all stakeholders. The starting point is a sustainable return to shareholders. A profitable and cashgenerating business is the foundation which underpins the Group's interactions with other stakeholders.

Sustainability

Sustainability implies conducting business in such a manner as to meet present needs without compromising the ability of future generations to meet their own needs.

This section provides an overview of the principal focus areas which determine the Group's sustainability programme:

- contributing positively to the economy by providing stable employment, generating business for local suppliers, paying taxes and supplying quality goods and services at value-driven, competitive prices.
 - Details of the Group's financial results are addressed throughout this report. A summary of pertinent financial information is contained in the table below.
- providing a safe place of work where employees are treated on an equal opportunity basis with open lines of communication, are trained and encouraged to participate to the maximum of their ability and are rewarded commensurate with their achievement.
 - Realising that there is no formal training school for tomorrow's leaders in the retail motor industry, the Group has invested extensively in skills development programmes for its departmental and branch managers, and technical staff. Further details are provided in the report on transformation below.
- promoting sound environmental practices in all Group operations.

Operating as it does in the retail industry, the Group has a relatively low environmental impact. However, measures are being taken to determine the Group's utilisation of resources and implement steps to effect reductions. Further details are provided in the report on environmental issues on page 31.

TRANSFORMATION AND EMPLOYMENT EQUITY

The Board recognises the role it has to play in the transformation process. The social, ethics and transformation committee is tasked with ensuring that an appropriate strategy exists that aligns with the Broad-based Black Economic Empowerment Act, and that the Group complies

with the principles embodied in the Skills Development Act and Employment Equity Act. The Board believes that development of initiatives in these areas will generate longterm benefits for the Group and the country as a whole.

Employment equity

Employment equity policies have been implemented within the Group to create an environment in which employees from previously disadvantaged backgrounds are trained, instructed, promoted and rewarded according to their initiative, loyalty and work ethic. The Group has, during each year since the inception of the Skills Development Act, exceeded its training targets. The Group has timeously submitted its report in terms of Section 21 of the Employment Equity Act and, as a result, has recouped in full its costs in respect of the Skills Development Levy. An extract of the most recent report submitted, as at 31 August 2013, is tabled on page 30.

The Group continues to move towards an organisational structure which reflects the diverse mix of the population, and supports the principles embodied in the National Skills Development strategy.

The Board's philosophy regarding the appointment of management has been based on the concept of "merit with bias". Where there are a number of candidates who merit promotion to a particular position, then bias will be shown towards those from a disadvantaged background. It is not considered wise to promote managers, from whatever background, beyond their perceived level of competency and training.

Continued growth in the retail motor industry has led to a shortage of manpower skills. The Board has realised that there is no "training school" for previously disadvantaged dealership managers other than on-the-job experience and mentoring. Consequently, the Group's thrust has been to

Key sustainability issues at a glance		2014	Restated 2013
FINANCIAL			
Revenue	(R'000)	10 831 384	9 808 733
Operating profit	(R'000)	320 224	289 827
Headline earnings per share	(cents)	156,7	158,7
Dividends paid per share	(cents)	78,0	61,0
Net cash movement from operating activities	(R'000)	395 324	119 002
Cash resources	(R'000)	308 480	334 931
Return on shareholders' funds	(%)	27,2	24,8
EMPLOYMENT			
Number of employees		2 935	2 840
Revenue per employee	(R'000)	3 690	3 454
Employment costs	(R'000)	705 183	662 099

CORPORATE GOVERNANCE continued

develop candidates from lower levels in the expectation that, given time, the "cream" will rise to higher positions.

As the service departments continue to provide a fertile source of dealership managers, significant focus is placed on workshop staff development and skills training. In January 2008, Merseta launched an initiative labelled the Accelerated Artisan Training Programme ("AATP") which encouraged the accelerated training and qualification of apprentices over a two-year period. The Group has supported this programme since inception and has, to date, successfully cycled 144 apprentices through the system, the majority of which come from previously disadvantaged backgrounds. During the year under review, 11 apprentices qualified, with 60% being retained as artisan technicians within the Group. These newly-qualified artisans have all subsequently been enrolled on product-specific technical training programmes with their respective manufacturers and, once successfully completed, will gain the status of master technician.

Funding from Merseta in support of apprenticeships declined significantly during 2013/2014 and in December 2013, Merseta abolished the AATP. The Group is investigating alternative projects to mitigate the effect of this decision, but it is likely that the decision will adversely affect the Group's ability to achieve its 2015 training objectives.

Non-technical skills training, in the form of short-term learnerships, was introduced into the Group last year and specifically aligned towards the development of workshop front-line and finance and insurance personnel. To date, 74

learners, all from previously disadvantaged backgrounds, have completed their programmes, qualifying and attaining NQF 4 status. The majority of these candidates are now permanently employed in the Group and are making a positive contribution.

The Group has been allocated funding by Merseta for 40 short-term learnerships for the 2015 year.

In an effort to ensure a high success rate and consistent level of competency among learners, the Group will retain the services of training providers KwaZulu Automotive Training Services and Invuya Training College. This will provide learners with continued access to training of an international standard.

The Group has also focused on identifying "champions" within its employees, with a view to promotion into second tier supervisory, administrative or customer liaison positions. Appropriate training in this regard is provided by the Group by way of a combination of on-the-job training and on-line interactive modular training. The initiative should see an increase in previously disadvantaged staff being promoted to junior and middle management from within the Group.

The car hire division has recruited 18 students from previously disadvantaged backgrounds for on-the-job training in the last 12 months. Whilst being paid during their 12-month session, these students are rotated through all the departments to enable them to gain general work experience and select areas in which they would like to specialise. Should the employees not be retained within the Group at the end of their contract, they will be in a position to find further employment having had work experience and operational training.

EXTRACT FROM REPORT IN TERMS OF SECTION 21 OF THE EMPLOYMENT EQUITY ACT											
	Male			Female				Foreign nationals			
Occupational levels	А	С	1	W	А	С	I	W	М	F	Total
Top management	1	-	4	64	2	3	1	18	1	_	94
Senior management	8	18	52	147	6	9	25	103	1	_	369
Professionally qualified and experienced specialists	174	53	143	347	43	18	31	116	3	2	930
Skilled technical and academically qualified	41	34	30	25	33	25	41	87	_	_	316
Semi-skilled	365	65	156	57	49	30	54	90	3	1	870
Unskilled	164	25	41	17	87	8	12	12	5	1	372
Total permanent	753	195	426	657	220	93	164	426	13	4	2 951
Temporary employees	13	2	5	9	_	_	_	6	_	_	35
Total August 2013	766	197	431	666	220	93	164	432	13	4	2 986
Total August 2012	701	137	388	673	191	73	160	410	16	3	2 752

Key: A = African C = Coloured I = Indian W = White M = Male F = Female

Broad-based black economic empowerment ("B-BBEE")

The aim of the Board is to achieve sustainable empowerment through alignment with the seven elements of the B-BBEE codes, being: ownership, management control, employment equity, skills development, preferential procurement, enterprise development and socio-economic development. Clear guidelines have been defined for each element and ongoing progress is measured and monitored to ensure continuous improvement towards targets. The Group's scorecard ratings are recorded in the table below. Despite the application of the more onerous B-BBEE targets in 2014, both the Group and CMH Car Hire maintained their previous ratings.

ENVIRONMENTAL ISSUES

Operating as it does in the retail business sector, the Group is a relatively low consumer of basic utilities such as water and electricity, and consequently has a small carbon footprint. Nevertheless, the directors are aware of the negative impact which recent and projected steep rises in the cost of these utilities will have on Group profitability.

During the past year the Group continued a process of measuring electricity consumption at its dealerships.

Measures implemented to reduce consumption have had a positive impact on both the Group and the environment.

To date the Group has invested R2,7 million in energy-saving equipment and R304 000 in installing electricity meters. The consumption reductions generated by the use of more efficient lighting and automated timing devices are regularly monitored. In the initial phase, consumption in dealerships has been reduced resulting in a saving of approximately R300 000 per month. Over the year ahead the programme will be extended to additional dealerships.

The "CMH Green" waterless car wash system continues to be used throughout the Group. Through its showrooms and service departments the Group washes more than 2 200 vehicles daily. The resultant saving from the use of this system is estimated at 220 kilolitres of water per day.

At its larger outlets, where car washing and water usage is high, the car hire division has installed water filtration and recycling plants. Combined with rain water capture facilities, these systems have reduced consumption by up to 45%.

B-BBEE SCORECARD RATINGS (independently audited)				
	Maximum	2015 target	2014 actual	2013 actual
TOTAL GROUP				
Ownership	20,0	14,2	14,2	15,6
Management control	10,0	4,5	4,7	4,2
Employment equity	15,0	7,0	7,3	7,0
Skills development	15,0	9,0	8,7	8,4
Preferential procurement	20,0	10,3	12,3	12,4
Enterprise development	15,0	15,0	15,0	15,0
Socio-economic development	5,0	5,0	5,0	5,0
	100,0	65,0	67,2	67,6
B-BBEE recognition level contributor		4	4	4
CAR HIRE DIVISION				
Ownership	20,0	14,2	15,2	13,4
Management control	10,0	6,0	5,8	8,1
Employment equity	15,0	10,5	9,9	10,3
Skills development	15,0	12,0	12,0	18,0
Preferential procurement	20,0	15,8	15,5	12,7
Enterprise development	15,0	15,0	15,0	14,0
Socio-economic development	5,0	5,0	5,0	5,0
	100,0	78,5	78,4	81,5
B-BBEE recognition level contributor		3	3	3

CORPORATE GOVERNANCE continued

SOCIAL ISSUES

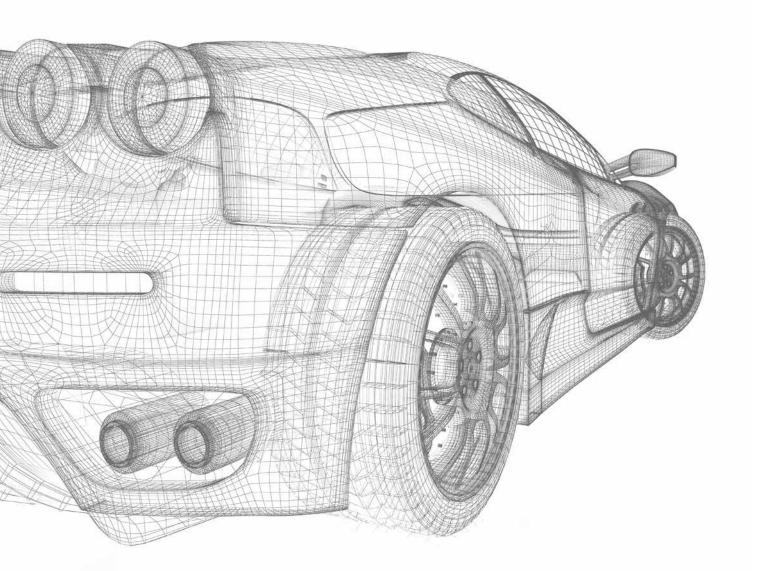
Whilst appreciating that long-term financial success is an essential component of stakeholder confidence, the directors recognise that the Group's operations and activities must be such that it is able to support the communities in which it operates, and ensure that its operations do not adversely impact the environment to the detriment of future generations.

The concept of sharing the wealth generated by Group operations has prompted the directors to select and support a wide range of charitable projects. These include:

- Training and Resources in Early Education;
- Kwamakhuta Comprehensive High School;
- The Unit for Students with Disabilities at the University of the Free State;
- Teachers Across Borders South Africa;
- Masigcine Children's Home; and
- Wildlands Conservation Trusts's Rhino Aerial Support Project.

The Group also provides free use of vehicles to the following charitable organisations:

- Reach for a Dream;
- Mike Procter Foundation for Development Cricket;
- Children of Fire; and
- Wet Nose Animal Rescue Centre.



REPORT OF THE AUDIT AND RISK ASSESSMENT COMMITTEE

The audit and risk assessment committee was appointed by shareholders in respect of the year ended 28 February 2014. All members are independent non-executive directors of the Company. The committee is satisfied that, in respect of the financial year, it has performed all the functions required to be performed by an audit committee as set out in the Companies Act, 2008, the committee's terms of reference, and as more fully set out in the Corporate Governance Report on pages 23 and 24.

Nothing has come to the attention of the committee that would lead it to believe that the Group's system of internal control is not adequate or effective.

The committee has satisfied itself that the external auditor, PricewaterhouseCoopers, is independent of the Company and the Group having given due consideration to the parameters enumerated in section 94(8) of the Companies Act, 2008, and the principles contained in the King Code of Governance for South Africa 2009. The appointment of SF Randelhoff as the designated auditor is in compliance with the Auditing Profession Act, 2005, and the JSE Limited Listings Requirements.

The committee has recommended the integrated annual report to the Board for approval.

JS Dixon

Chairman

16 April 2014

REPORT OF THE SOCIAL, ETHICS AND TRANSFORMATION COMMITTEE

The social, ethics and transformation committee has performed all the functions required to be performed by the committee as set out in Regulation 43(5) of the Companies Act Regulations, 2011. These functions include monitoring the Group's activities relating to social and economic development, good corporate citizenship, the environment, health and public safety, consumer relationships, and labour and employment.

The committee has satisfied itself that the Group's activities have regard to relevant legislation and prevailing codes of best practice in each of the relevant areas.

LCZ Cele

Member

16 April 2014

CERTIFICATION BY THE COMPANY SECRETARY

In my capacity as company secretary, I hereby confirm that, for the year ended 28 February 2014, the Company has lodged with the Registrar of Companies all such returns as are required of a public company in terms of the Companies Act, 2008, and that all such returns are true, correct and up to date.

K Fonseca

Company secretary

16 April 2014

DIRECTORS' RESPONSIBILITY FOR FINANCIAL REPORTING

The Board of directors reports with reference to both the Company and the Group.

The directors are responsible for the preparation, integrity and fair presentation of the financial statements. The financial statements presented on pages 36 and 37 and 39 to 81 have been prepared in accordance with International Financial Reporting Standards ("IFRS"), the SAICA Financial Reporting Guides, as issued by the Accounting Practices Committee, Financial Pronouncements, as issued by the Financial Reporting Standards Council, and in the manner required by the Companies Act, 2008, and include amounts based on judgements and estimates made by management.

The directors consider that in preparing the financial statements they have used the most appropriate accounting policies, consistently applied and supported by reasonable and prudent judgements and estimates, and that all IFRSs that they consider to be applicable have been followed.

The directors are satisfied that the information contained in the financial statements fairly presents the results of operations for the year and the financial position of the Company and Group at year-end. The directors also prepared the other information included in the integrated annual report and are responsible for both its accuracy and its consistency with the financial statements.

The directors have responsibility for ensuring that accounting records are kept. The accounting records should disclose with reasonable accuracy the financial position of the Company and the Group to enable the directors to ensure that the financial statements comply with the relevant legislation.

The Company and the Group operated in a well-established control environment, which is well documented and regularly reviewed. This incorporates risk management and internal control procedures which are designed to provide reasonable, but not absolute, assurance that assets are safeguarded and the risks facing the business are controlled.

The going-concern basis has been adopted in preparing the financial statements. The directors have no reason to believe that the Group or any company within the Group will not be going concerns in the foreseeable future, based on forecasts and available cash resources. These financial statements support the viability of the Company and the Group.

The Code of Corporate Practices and Conduct has been adhered to.

The financial statements were prepared by SK Jackson, CA (SA). They have been audited by the Group's external auditor, PricewaterhouseCoopers Inc. in compliance with the requirements of the Companies Act, 2008. The financial statements were approved by the Board of directors and are signed on its behalf by:

 JD McIntosh
 JTM Edwards

 Chief executive officer
 Chairman

16 April 2014

CMH GROUP – INTEGRATED ANNUAL REPORT 2014

DIRECTORS' REPORT

Your directors have pleasure in submitting their report on the affairs of the Company and the Group during the year ended 28 February 2014.

NATURE OF BUSINESS

The Company's business is that of an investment holding company, its principal assets being its investment in and loan to CMH Holdings Proprietary Limited, and a preference share investment in Main Street 445 Proprietary Limited.

Through its subsidiaries, the Group has significant interests in retail motor, car hire, marine and leisure and financial services. Full details of the Group's operations and operating locations appear on pages 3 and 8 to 11.

The Company is listed in the "General Retailers" sector of the JSE Limited.

OPERATING RESULTS

Full details of the operating results of the Company and the Group are set out in the attached financial statements.

SHARE CAPITAL

Details of the authorised and issued share capital are set out in note 12 to the attached financial statements.

DIVIDENDS

The following dividends were declared during the year under review:

	2014 R'000	2013 R'000
Ordinary dividend number 51: 28 cents, declared 11 October 2013	30 541	-
Ordinary dividend number 50: 50 cents, declared 19 April 2013	54 485	_
Ordinary dividend number 49: 25 cents, declared 9 October 2012	_	27 206
Ordinary dividend number 48: 36 cents, declared 19 April 2012	-	38 996
	85 026	66 202

RESOLUTIONS

The following special resolutions were passed during the year:

At the annual general meeting of shareholders held on 30 May 2013:

approval of the fees of non-executive directors for their services as directors.

At a general meeting of shareholders held on 10 December 2013:

 approval of the offer by the Company to repurchase up to a maximum of 15 400 000 shares at a price of R13,00 per share on a voluntary tender basis from shareholders.

No other special resolutions were passed by the Company during the year under review.

DIRECTORS AND SECRETARY

The directors in office at the date of this report are:

JTM Edwards (independent non-executive chairman)

JD McIntosh (chief executive officer)

LCZ Cele (independent non-executive)

MPD Conway (executive)

JS Dixon (independent non-executive)

SK Jackson (executive)

D Molefe (independent non-executive)

N Siyotula (independent non-executive)

M Zimmerman (non-executive)

JW Alderslade (alternate to N Siyotula and D Molefe)

N Siyotula was appointed a director with effect from 1 February 2014.

VP Khanyile resigned as a director with effect from 31 January 2014.

The executive directors, together with the members of the executive committee reflected on page 26, represent the key management of the Company and the Group.

LCZ Cele, JS Dixon, JD McIntosh and M Zimmerman retire by rotation at the forthcoming annual general meeting but, being eligible, offer themselves for re-election. Confirmation of the election of N Siyotula, who was appointed by the Board of directors during the year, will also be sought at the annual general meeting. Brief curriculum vitae of LCZ Cele, N Siyotula, JS Dixon, JD McIntosh and M Zimmerman appear in the Notice of Meeting.

The secretary of the Company is K Fonseca, whose business and postal addresses are:

BusinessPostal1 Wilton CrescentPO Box 1033Umhlanga RidgeUmhlanga Rocks43194320

DIRECTORS' SHAREHOLDINGS

Details of the directors' direct and indirect shareholdings in the Company are reflected on page 80.

There has been no change in directors' shareholdings between the financial year-end and the date of this report.

SUBSIDIARIES

Full details of the Company's subsidiaries are set out on page 78.

The results of the subsidiaries, so far as concerns the Company, comprise aggregate income and losses for the year, after taxation, of R216 068 000 (2013: R205 044 000) and R13 020 000 (2013: R16 870 000) respectively.

AUDITOR

PricewaterhouseCoopers Inc. will continue in office in accordance with section 90(6) of the Companies Act. At the annual general meeting, shareholders will be requested to appoint PricewaterhouseCoopers Inc. as the Group's auditor for the 2015 financial year. It is noted that SF Randelhoff will be the individual registered auditor who will undertake the audit.

SUBSEQUENT EVENTS

Other than that recorded in note 32 to the attached financial statements, no fact or circumstance material to an appreciation of these financial statements has occurred between the financial year-end and the date of this report.

Durban

16 April 2014

CMH GROUP – INTEGRATED ANNUAL REPORT 2014

INDEPENDENT AUDITOR'S REPORT

TO THE SHAREHOLDERS OF COMBINED MOTOR HOLDINGS LIMITED

We have audited the consolidated and separate financial statements of Combined Motor Holdings Limited set out on pages 39 to 81, which comprise the statements of financial position as at 28 February 2014, and the statements of comprehensive income, statements of changes in equity and statements of cash flows for the year then ended, and the notes, comprising a summary of significant accounting policies and other explanatory information.

DIRECTORS' RESPONSIBILITY FOR THE FINANCIAL STATEMENTS

The Company's directors are responsible for the preparation and fair presentation of these consolidated and separate financial statements in accordance with International Financial Reporting Standards and the requirements of the Companies Act of South Africa, and for such internal control as the directors determine is necessary to enable the preparation of consolidated and separate financial statements that are free from material misstatements, whether due to fraud or error.

AUDITOR'S RESPONSIBILITY

Our responsibility is to express an opinion on these consolidated and separate financial statements based on our audit. We conducted our audit in accordance with International Standards on Auditing. Those standards require that we comply with ethical requirements and plan and perform the audit to obtain reasonable assurance whether the consolidated and separate financial statements are free from material misstatement.

An audit involves performing procedures to obtain audit evidence about the amounts and disclosures in the financial statements. The procedures selected depend on the auditor's judgement, including the assessment of the risks of material misstatement of the financial statements, whether due to fraud or error. In making those risk assessments, the auditor considers internal control relevant to the entity's preparation and fair presentation of the financial statements in order to design audit procedures that are appropriate in the circumstances, but not for the purpose of expressing an opinion on the effectiveness of the entity's internal control. An audit also includes evaluating the appropriateness of accounting policies used and the reasonableness of accounting estimates made by management, as well as evaluating the overall presentation of the financial statements.

We believe that the audit evidence we have obtained is sufficient and appropriate to provide a basis for our audit opinion.

OPINION

In our opinion, the consolidated and separate financial statements present fairly, in all material respects, the consolidated and separate financial position of Combined Motor Holdings Limited as at 28 February 2014, and its consolidated and separate financial performance and its consolidated and separate cash flows for the year then ended in accordance with International Financial Reporting Standards and the requirements of the Companies Act of South Africa.

OTHER REPORTS REQUIRED BY THE COMPANIES ACT

As part of our audit of the consolidated and separate financial statements for the year ended 28 February 2014, we have read the Directors' Report, the Audit and Risk Assessment Committee's Report and the Company Secretary's Certificate for the purpose of identifying whether there are material inconsistencies between these reports and the audited consolidated and separate financial statements. These reports are the responsibility of the respective preparers. Based on reading these reports we have not identified material inconsistencies between these reports and the audited consolidated and separate financial statements. However, we have not audited these reports and accordingly do not express an opinion on these reports.

PricewaterhouseCoopers Inc.

Director: **SF Randelhoff** *Registered Auditor*

Durban 16 April 2014

SEGMENT INFORMATION for the year ended 28 February 2014

		TO ⁻	ΓAL					
	2014 R'000	%	Restated 2013 R'000	%	2014 R'000	%	Restated 2013 R'000	%
External revenue	10 831 384	100	9 808 733	100	10 261 436	95	9 311 946	95
Operating profit Net finance costs	320 224 (75 547)	100 100	289 827 (67 333)	100 100	234 173 (62 778)	74 83	242 723 (50 754)	84 76
Profit before taxation	244 677	100	222 494	100	171 395	70	191 969	87
Total assets Total liabilities Goodwill at year-end Employee costs Number of staff	2 574 110 2 008 384 74 972 636 386 2 935	100 100 100 100 100	2 494 624 1 813 953 74 972 598 277 2 840	100 100 100 100 100	1 538 713 1 272 973 74 972 526 107 2 427	60 63 100 83 82	1 496 905 1 149 474 74 972 489 941 2 344	60 63 100 82 83
		CAR	HIRE		MA	ARINE AN	ID LEISURE	
	2014 R'000	%	Restated 2013 R'000	%	2014 R'000	%	Restated 2013 R'000	%
External revenue	337 439	3	316 807	3	127 768	1	150 756	2
Operating profit Net finance costs	65 431 (35 594)	20 47	67 766 (41 706)	23 62	(449) (256)	-	(5 533) (278)	(2) –
Profit before taxation	29 837	12	26 060	12	(705)	_	(5 811)	(3)
Total assets Total liabilities Goodwill at year-end	645 072 681 724 –	25 34 –	559 576 616 807 -	22 34 –	51 432 12 247 –	2 1 -	69 599 13 814 –	3 1 –
Employee costs Number of staff	63 678 368	10 13	56 647 349	9 12	9 841 28	1 1	14 762 48	3 2
	FII	NANCIAL	. SERVICES		CORPO	RATE SE	RVICES/OTHER	
	2014 R'000	%	Restated 2013 R'000	%	2014 R'000	%	Restated 2013 R'000	%
External revenue	77 910	1	23 150	_	26 831	-	6 074	_
Operating profit Net finance costs	30 289 2 384	9 (3)	11 246 456	4 (1)	(9 220) 20 697	(3) (27)	(26 375) 24 949	(9) (37)
Profit before taxation	32 673	13	11 702	5	11 477	5	(1 426)	(1)
Total assets Total liabilities Goodwill at year-end Employee costs Number of staff	18 039 2 156 - - -	1 - - -	5 834 7 369 - - -	- - - -	320 854 39 284 – 36 760 112	12 2 - 6 4	362 710 26 489 - 36 927 99	15 2 - 6 3

The operating segments are based on the reports reviewed by the chief executive officer that are used to make strategic decisions. The chief executive officer assesses the performance of the operating segments based on a measure of profit before taxation. This measurement is consistent with the recognition and measurement principles applied within the statement of comprehensive income.

Sales amongst segments are carried out at arm's length. The revenue from external customers reported to the chief executive officer is measured in a manner consistent with that in the statement of comprehensive income. The Group operates only in the Republic of South Africa.

The "Corporate Services/Other" segment contains the Group's treasury function, and CMH Green and National Workshop Equipment which are not large enough to warrant separate disclosure.

GROUP STATEMENT OF FINANCIAL POSITION at 28 February 2014

	Notes	2014 R'000	Restated 2013 R'000	Restated 2012 R'000
ASSETS				
Non-current assets				
Plant and equipment	4	74 803	68 803	58 537
Goodwill	5	74 972	74 972	89 972
Insurance receivable	15	18 039	1 074	2 445
Deferred taxation	7	46 643	45 707	49 964
		214 457	190 556	200 918
Current assets				
Car hire fleet vehicles	4	572 765	520 162	467 376
Inventories	9	1 214 577	1 184 968	1 001 472
Trade and other receivables	10	263 831	264 007	212 668
Tax paid in advance		-	_	42
Cash and cash equivalents	11	308 480	334 931	385 994
		2 359 653	2 304 068	2 067 552
Total assets		2 574 110	2 494 624	2 268 470
EQUITY AND LIABILITIES				
Capital and reserves				
Share capital	12	27 794	29 500	25 438
Share-based payment reserve	13	14 441	13 024	10 006
Non-distributable reserve		-	_	5 896
Retained earnings		523 379	638 027	541 523
Ordinary shareholders' equity		565 614	680 551	582 863
Non-controlling interest		112	120	266
Total equity		565 726	680 671	583 129
Non-current liabilities				
Advance from non-controlling shareholders of subsidiaries	14	_	3 938	15 952
Insurance payable	15	2 156	2 608	2 746
Lease liabilities	16	90 244	97 481	104 528
		92 400	104 027	123 226
Current liabilities				
Advance from non-controlling shareholders of subsidiaries	14	4 193	7 255	_
Derivative financial liabilities		_	_	1 778
Trade and other payables	17	1 258 014	1 128 197	1 020 421
Borrowings	18	622 962	563 116	525 768
Lease liabilities	16	8 759	9 092	6 639
Current tax liabilities		22 056	2 266	7 509
		1 915 984	1 709 926	1 562 115
Total liabilities		2 008 384	1 813 953	1 685 341
Total equity and liabilities		2 574 110	2 494 624	2 268 470

COMPANY STATEMENT OF FINANCIAL POSITION at 28 February 2014

	Notes	2014 R'000	2013 R'000
ASSETS			
Non-current assets			
Investments	6	187 386	233 613
Investment in subsidiary	8	256 093	297 566
		443 479	531 179
Current assets			
Investments	6	-	1 000
Cash and cash equivalents	11	175 414	292 257
		175 414	293 257
Total assets		618 893	824 436
EQUITY AND LIABILITIES			
Capital and reserves			
Share capital	12	27 794	29 500
Share-based payment reserve	13	3 325	3 702
Retained earnings		585 995	790 459
Total shareholders' equity		617 114	823 661
Current liabilities			
Trade and other payables	17	534	479
Current tax liabilities		1 245	296
Total liabilities		1 779	775
Total equity and liabilities		618 893	824 436

STATEMENTS OF COMPREHENSIVE INCOME for the year ended 28 February 2014

	Notes	Group 2014 R'000	Restated Group 2013 R'000	Company 2014 R'000	Company 2013 R'000
Revenue Cost of sales	19 20	10 831 384 (9 162 323)	9 808 733 (8 246 446)	39 364 -	44 113 -
Gross profit Other income Impairment of goodwill Selling and administration expenses	21 5 20	1 669 061 - - (1 348 837)	1 562 287 - (15 000) (1 257 460)	39 364 3 409 – (243)	44 113 3 000 - (223)
Operating profit Finance income Finance costs	22 22	320 224 13 709 (89 256)	289 827 12 535 (79 868)	42 530 50 266 –	46 890 51 680 -
Profit before taxation Tax expense	23	244 677 (75 245)	222 494 (65 680)	92 796 (14 036)	98 570 (14 436)
Total profit and comprehensive income		169 432	156 814	78 760	84 134
Attributable to: Equity holders of the company Non-controlling interest		169 440 (8)	156 810 4	78 760 –	84 134 -
		169 432	156 814	78 760	84 134
EARNINGS PER SHARE (cents) Basic Diluted basic	24 24	156,8 154,9	144,5 142,4		

GROUP STATEMENT OF CHANGES IN EQUITY for the year ended 28 February 2014

	Share capital R'000	Non- distri- butable reserve R'000	Share- based payment reserve R'000	Retained earnings R'000	Attri- butable to equity holders of the company R'000	Non- con- trolling interest R'000	Total equity R'000
Previously reported balance at 29 February 2012 Adjustment for policy change	25 438	5 896	10 006	630 203 (88 680)	671 543 (88 680)	(5 301) 5 567	666 242 (83 113)
Restated balance at 29 February 2012 Issue of shares Total profit and comprehensive income	25 438 3 144	5 896	10 006	541 523	582 863 3 144	266	583 129 3 144
restatedpreviously reportedadjustment for policy change				156 810 186 399 (29 589)	156 810 186 399 (29 589)	4 17 528 (17 524)	156 814 203 927 (47 113)
Transfer to share capital Share-based payment reserve Dividends paid – restated	918		(918) 3 936	(66 202)	3 936 (66 202)	(150)	3 936 (66 352)
previously reportedadjustment for policy change				(66 202)	(66 202)	(20 209) 20 059	(86 411) 20 059
Transfer to retained earnings		(5 896)		5 896			
Balance at 28 February 2013 Issue of shares Total profit and	29 500 1 274	-	13 024	638 027 169 440	680 551 1 274 169 440	120	680 671 1 274 169 432
comprehensive income Transfer to share capital Release following exercise of	377		(377)	169 440		(8)	
share appreciation rights Loss on share appreciation rights exercised			(2 182)	(864)	(2 182) (864)		(2 182) (864)
Share-based payment reserve Dividends paid Shares repurchased	(3 357)		3 976	(85 026) (198 198)	3 976 (85 026) (201 555)		3 976 (85 026) (201 555)
Balance at 28 February 2014	27 794		14 441	523 379	565 614	112	565 726

COMPANY STATEMENT OF CHANGES IN EQUITY for the year ended 28 February 2014

	Share capital R'000	Non- distri- butable reserve R'000	Share- based payment reserve R'000	Retained earnings R'000	Total equity R'000
Balance at 29 February 2012	25 438	5 896	4 620	766 631	802 585
Issue of shares	3 144				3 144
Transfer to share capital	918		(918)		
Transfer to retained earnings		(5 896)		5 896	
Total profit and comprehensive income				84 134	84 134
Dividends paid				(66 202)	(66 202)
Balance at 28 February 2013	29 500	_	3 702	790 459	823 661
Issue of shares	1 274				1 274
Transfer to share capital	377		(377)		
Shares repurchased	(3 357)			(198 198)	(201 555)
Total profit and comprehensive income				78 760	78 760
Dividends paid				(85 026)	(85 026)
Balance at 28 February 2014	27 794	_	3 325	585 995	617 114

STATEMENTS OF CASH FLOWS for the year ended 28 February 2014

	Notes	Group 2014 R'000	Restated Group 2013 R'000	Company 2014 R'000	Restated Company 2013 R'000
CASH FLOWS FROM OPERATING ACTIVITIES Cash receipts from customers Cash paid to suppliers and employees		10 814 135 (10 362 756)	9 784 160 (9 598 534)	39 364 (19 552)	44 113 (44 317)
Cash generated from operations Finance income received Taxation paid	25 22 26	451 379 - (56 055)	185 626 - (66 624)	19 812 50 266 (13 087)	(204) 51 680 (17 129)
Net cash movement from operating activities		395 324	119 002	56 991	34 347
CASH FLOWS FROM INVESTING ACTIVITIES Purchase of non-current plant and equipment Proceeds on disposal of non-current plant and equipment Investments Insurance receivables Insurance payables Repayment by subsidiary		(38 227) 5 105 - (16 965) (452)	(37 077) 1 079 – 1 371 (138)	- 70 000 - - 41 473	- 20 000 - - 152 291
Net cash movement from investing activities		(50 539)	(34 765)	111 473	172 291
CASH FLOWS FROM FINANCING ACTIVITIES Non-controlling shareholders of subsidiaries Proceeds of issue of shares Repurchase of shares Settlement of share appreciation rights Finance income received Finance costs paid Dividends paid	27 22 22 28	(7 000) 1 274 (201 555) (3 382) 13 709 (89 256) (85 026)	(4 909) 3 144 - - 12 535 (79 868) (66 202)	- 1 274 (201 555) - - - (85 026)	- 3 144 - - - - (66 202)
Net cash movement from financing activities		(371 236)	(135 300)	(285 307)	(63 058)
Net movement in cash and cash equivalents Cash and cash equivalents at beginning of year		(26 451) 334 931	(51 063) 385 994	(116 843) 292 257	143 580 148 677
Cash and cash equivalents at end of year	11	308 480	334 931	175 414	292 257

1. SUMMARY OF SIGNIFICANT ACCOUNTING POLICIES

1.1 Basis of preparation

The financial statements and consolidated financial statements have been prepared in accordance with International Financial Reporting Standards ("IFRS"), the SAICA Financial Reporting Guides, as issued by the Accounting Practices Committee, Financial Pronouncements, as issued by the Financial Reporting Standards Council, and in the manner required by the Companies Act, 2008 (the "Act"). The financial statements have been prepared under the historical cost convention except as disclosed in the accounting policies below.

The policies set out below have been consistently applied to all the years presented unless otherwise stated.

Standards, amendments and interpretations effective in 2014 or early adopted by the Group

IFRS 10, 'Consolidated Financial Statements' was issued in August 2012 and is effective for the current financial period. This standard has been adopted and the change in accounting policy applied retroactively. As a consequence, adjustments made have been recognised in the financial statements of all comparative periods presented.

Other than IFRS 10, there are no standards, amendments or interpretations that became effective in 2014 and are relevant to the Group. No standards, amendments and interpretations not yet effective have been early adopted by the Group.

1.2 Basis of consolidation

Investment in subsidiaries

Subsidiaries are those entities over which the Group has control. The Group controls an entity when the Group is exposed to, or has rights to, variable returns from its involvement with the entity and has the ability to affect those returns through its power over the entity.

Subsidiaries are consolidated from the date on which control is transferred to the Group and are included until the date on which control ceases. The Group uses the acquisition method of accounting to account for business combinations. The consideration transferred for the acquisition of a subsidiary is the fair value of the assets transferred, the liabilities incurred and the equity interests issued by the Group. The consideration transferred includes the fair value of any asset or liability resulting from a contingent consideration arrangement. Acquisition-related costs are expensed as incurred. Identifiable assets acquired, and liabilities and contingent liabilities assumed, in a business combination are measured initially at their fair value at the acquisition date. On an acquisition-by-acquisition basis, the Group recognises any non-controlling interest in the acquiree at the non-controlling interest's proportionate share of the acquiree's net assets.

Investments in subsidiaries are accounted for at cost less impairment. Cost is adjusted to reflect changes in consideration arising from contingent consideration amendments. Cost also includes direct attributable costs of investment.

The excess of the consideration transferred, the amount of any non-controlling interest in the acquiree and the acquisition-date fair value of any previous equity interest in the acquiree over the fair value of the Group's share of the identifiable net assets acquired is recorded as goodwill. If this is less than the fair value of the net assets of the subsidiary acquired, the difference is recognised directly in the statement of comprehensive income.

Inter-company transactions, balances and unrealised gains and losses on transactions between Group companies are eliminated. Accounting policies of subsidiaries have been changed where necessary to ensure consistency with the policies adopted by the Group.

1.3 Foreign currency translation

Functional and presentation currency

Items included in the financial statements of each subsidiary are measured using the currency of the primary economic environment in which the subsidiary operates (the functional currency). The consolidated financial statements are presented in South African Rands, which is the Group's presentation currency.

Transactions and balances

Foreign currency transactions are translated into the functional currency using the exchange rates prevailing at the dates of the transactions. Foreign exchange gains and losses resulting from the settlement of such transactions and from the translation at year-end exchange rates of monetary assets and liabilities denominated in foreign currencies are recognised in the statement of comprehensive income within "selling and administration expenses" in the period in which they arise.

1.4 Plant and equipment

Plant and equipment is recorded at historical cost less accumulated depreciation and impairment. Historical cost includes expenditure that is directly attributable to the acquisition of the items.

Subsequent costs are included in the asset's carrying amount or recognised as a separate asset, as appropriate, only when it is probable that future economic benefits associated with the item will flow to the Group and the cost of the item can be measured reliably. All other repairs and maintenance are charged to the statement of comprehensive income during the financial period in which they are incurred. Depreciation is provided using the straight-line method to write off the cost of the assets to their estimated residual values over their estimated useful lives as follows:

Plant and machinery 4 to 5 years
Furniture and office equipment 3 to 10 years
Car hire fleet vehicles 9 to 18 months
Other motor vehicles 4 to 5 years
Leasehold improvements the period of the lease

The assets' residual values and useful lives are reviewed, and adjusted if appropriate, at each financial year-end.

An asset's carrying amount is written down immediately to its recoverable amount if the asset's carrying amount is greater than its estimated recoverable amount.

Gains and losses on disposals are determined by comparing proceeds with carrying amount. These are recognised in the statement of comprehensive income within "selling and administration expenses".

Where it is the Group's intention to dispose of items of plant and equipment within 12 months after the year-end date, such items are disclosed as current assets.

1.5 Goodwill

Goodwill represents the excess of the cost of an acquisition over the fair value of the Group's share of the net identifiable assets in the business combination at the date of acquisition. Goodwill is allocated to cash-generating units for the purpose of impairment testing. The allocation is made to those cash-generating units or groups of cash-generating units that are expected to benefit from the business combination in which the goodwill arose. Goodwill arising on business combinations is initially reflected at its original cost. Goodwill is not amortised but is tested annually for impairment and carried at cost less accumulated impairment losses. Impairment losses on goodwill are not reversed.

Gains and losses on the disposal of an entity include the carrying amount of goodwill relating to the entity sold.

1.6 Classification of financial assets

The Group classifies its financial assets as loans and receivables. The classification depends on the purpose for which the financial assets were acquired. Management determines the classification of its assets at initial recognition. Financial assets are initially measured at fair value plus transaction costs. Thereafter they are measured at amortised cost using the effective-interest-rate method, less impairment losses, which are recognised in the statement of comprehensive income. Financial assets are derecognised when the rights to receive cash flows from the assets have expired or have been transferred, and the Group has transferred substantially all the risks and rewards of ownership.

The Group assesses at each financial year-end whether there is objective evidence that a financial asset or a group of financial assets is impaired. Impairment losses are recognised in the statement of comprehensive income in the period in which they occur.

1.7 Investments

Investments are recognised initially at fair value and subsequently measured at amortised cost, using the effective-interest-rate method, less provision for impairment. Investments are impaired when there is objective evidence that the Group will not be able to collect all amounts owing according to the original terms of investments.

The amount of the impairment is the difference between the asset's carrying amount and the present value of estimated future cash flows, discounted at the effective interest rate. The amount of the impairment is recognised in the statement of comprehensive income within "selling and administration expenses".

1. SUMMARY OF SIGNIFICANT ACCOUNTING POLICIES continued

1.8 Current and deferred taxation

The tax expense for the year comprises current and deferred tax. Tax is recognised in the statement of comprehensive income. The tax expense is calculated on the basis of the tax laws enacted or substantially enacted at the year-end.

Deferred taxation is provided in full, using the liability method, on temporary differences arising between the tax bases of assets and liabilities and their carrying amounts in the financial statements. Deferred taxation is not accounted for if it arises from initial recognition of an asset or liability in a transaction, other than a business combination, that at the time of the transaction affects neither accounting nor taxable profit or loss. Deferred taxation is determined using tax rates and laws that have been enacted or substantially enacted by the year-end and are expected to apply when the related deferred taxation asset is realised or the deferred taxation liability is settled.

Deferred tax assets relating to income tax are recognised to the extent that it is probable that future taxable profit will be available against which the temporary differences can be utilised.

1.9 Inventories

Inventories are stated at the lower of cost and net realisable value, due recognition having been made for obsolescence and redundancy. Net realisable value is the estimate of the selling price of inventory in the ordinary course of business, less applicable variable selling expenses. Cost includes all costs incurred that are necessary to bring the goods to saleable condition and location, and is determined on the following basis:

New vehicles actual cost
New marine craft actual cost
Used and demonstration vehicles actual cost
Used and demonstration marine craft actual cost
Parts and accessories weighted average cost
Petrol, oils and other inventory actual cost

Vehicles and parts purchased, which are paid for within the short-time periods provided for in the manufacturers' standard franchise agreements, are recognised as inventory when received. This policy is applied despite the fact that certain agreements provide that ownership will remain vested in the manufacturer until the purchase price has been paid in full.

1.10 Trade receivables

Trade receivables are recognised initially at fair value and subsequently measured at amortised cost using the effective-interest-rate method, less provision for impairment. Trade receivables are impaired when there is objective evidence that the Group will not be able to collect all amounts owing according to the original terms of receivables. Significant financial difficulties of the debtor, probability that the debtor will enter bankruptcy or financial reorganisation, and default or delinquency in payments are considered indicators that the trade receivable is impaired. The amount of the impairment is the difference between the asset's carrying amount and the present value of estimated future cash flows, discounted at the effective interest rate. The amount of the impairment is recognised in the statement of comprehensive income within "selling and administration expenses".

1.11 Cash and cash equivalents

Cash and cash equivalents comprise deposits held at call with banks, net of bank overdrafts. These are reflected in the statement of financial position and statement of cash flows at cost. Bank overdrafts are reflected under current liabilities except where they are held at the same bank and branch as favourable balances and there is a legal right of set-off.

1.12 Share capital

Ordinary shares are classified as equity. Incremental costs directly attributable to the issue of new shares or options are shown in equity as a deduction, net of tax, from the proceeds.

1.13 Financial liabilities

The Group has the following financial liabilities:

Trade and other payables: these are initially measured at fair value less transaction costs and subsequently stated at amortised cost. Short-term payables are measured at original invoice amount which approximates fair value.

Borrowings: these are measured initially at the fair value of proceeds received, net of transaction costs incurred, when the Group becomes party to the contractual provisions. Borrowings are subsequently stated at amortised cost, using the effective-interest-rate method. Any difference between proceeds (net of transaction costs) and the redemption value is recognised as finance cost/income in the statement of comprehensive income over the period of the borrowings.

Borrowings are classified as current liabilities unless the Group has an unconditional right to defer settlement of the liability for at least 12 months after the year-end.

Financial liabilities are removed from the statement of financial position when the obligation specified in the contract is discharged, cancelled, or expires.

1.14 Derivative financial instruments

Derivatives held comprise forward exchange contracts. Derivatives are initially recognised at fair value on the date a derivative contract is entered into. Subsequently the derivatives are carried at fair value through profit or loss. Gains or losses arising from a change in the fair value of the derivatives are included in the statement of comprehensive income within "selling and administration expenses" in the period in which they arise. The fair value of these contracts is determined using quoted forward exchange rates at the year-end date.

1.15 Employee benefits

Pension

The Group provides retirement benefits for its employees through a number of defined contribution plans. A defined contribution plan is a pension plan under which the Group pays a fixed contribution to a separate entity and has no legal or constructive obligation to pay further contributions if the fund does not hold sufficient assets to pay all employees the benefits relating to their employment service.

Payments to the retirement contribution plans are charged to the statement of comprehensive income as incurred.

Health care

The Group provides health care benefits for its employees through contributions to various independent medical aid schemes. Payments to the medical aid schemes are charged to the statement of comprehensive income as incurred. The Group has no post-retirement obligations to employees.

Remuneration

The cost of all short-term employee remuneration is recognised during the period in which the employee renders the related service. An accrual is made for employee entitlement to salary, bonuses, profit share and leave pay based on contractual obligations at current rates of remuneration.

Equity compensation plans

The Group enters into share-based payment transactions in terms of the employee share option and share appreciation rights schemes. Costs incurred in administering the schemes are expensed as incurred. The charge to profit or loss required by IFRS 2, 'Share-based Payment' is accounted for on the basis that the instruments are equity-settled. The total amount to be expensed over the vesting period is determined by reference to the fair value of the options/rights determined at the grant date using the Black-Scholes valuation model. Non-market vesting conditions are included in assumptions about the number of options/rights that are expected to become exercisable or the number of options/rights that the employee will ultimately receive. The amount determined, net of taxation, is charged or credited to the statement of comprehensive income, with a corresponding adjustment to equity. The proceeds received on exercise of the options/rights, net of any directly attributable transaction costs, are credited to equity. Profits and losses, representing the difference between the fair value of the options/rights at grant date and the actual value at exercise date, are taken to equity.

NOTES TO THE FINANCIAL STATEMENTS for the year ended 28 February 2014

1. SUMMARY OF SIGNIFICANT ACCOUNTING POLICIES continued

1.16 Provisions

Provisions are recognised when the Group has a present or constructive obligation as a result of past events, it is probable that an outflow of resources will be required to settle the obligation, and a reliable estimate of the amount can be established.

The Group recognises a provision for onerous contracts when the expected benefits to be derived from a contract are less than the unavoidable costs of meeting the obligations under the contract.

Provisions are measured at the present value of the expenditures expected to be required to settle the obligation using a pre-tax rate that reflects current market assessments of the time value of money and the risks specific to the obligation. The increase in the provision due to the passage of time is recognised as interest expense.

1.17 Revenue recognition

Group revenue comprises revenue from trading activities after deducting value-added tax, and after eliminating sales within the Group. The Group recognises revenue when the amount of revenue can be reliably measured, it is probable that future economic benefits will flow to the entity and, in respect of the sale of vehicles, marine craft, parts and accessories, the risks and rewards of ownership have been transferred to the customer. Revenue comprises the fair value of the consideration received or receivable for the sale of goods and services in the ordinary course of business.

Interest income is recognised as it accrues, taking into account the effective yield on the asset. Dividends are recognised when the right to receive payment is established.

1.18 Dividends paid

Dividends paid are recorded in the financial statements during the period in which they are approved by the Board of directors.

1.19 Segment reporting

Operating segments are reported in a manner consistent with that used for internal reporting provided to the chief executive officer. The chief executive officer, responsible for allocating resources and assessing performance of the operating segments, has been identified as the person that makes strategic decisions.

The various segments of the Group are each subject to risks and returns that are different from other business segments. The principal business segments identified within the Group are retail motor, car hire, marine and leisure, and financial services. The corporate services/other segment contains the Group's treasury function, and CMH Green and National Workshop Equipment which are not large enough to warrant separate disclosure.

Segment assets, liabilities, revenue and expenditure are those directly attributable to the segment. Transfers between segments are accounted for at competitive market prices and are eliminated on consolidation.

1.20 Underwriting activities

Underwriting results are determined on an annual basis. The principle applied is that the costs of incurred claims, commission and related expenditure are applied against the earned proportion of premiums received, as follows:

- claims incurred comprise claims and related expenditure paid in the year and changes in the provision for outstanding claims incurred but not reported, and are expensed in the year during which they are incurred; and
- commission paid is expensed in the year during which it is incurred.

Premiums earned relate to business written during the year, adjusted for unearned premiums. Unearned premiums represent that portion of the premiums that relates to unexpired terms of the insurance policy, calculated on a time-proportionate basis.

The activities for the year are included in the statement of comprehensive income on a line-by-line basis.

Underwriting activities are conducted through an external financial services provider at market-related terms and conditions.

The net result of the year's activities is presented in the statement of financial position as "Insurance receivable/payable".

1.21 Operating leases

Operating leases are those where substantially all the risks and rewards of ownership are retained by the lessor. Payments made under operating leases are charged to the statement of comprehensive income on a straight-line basis over the period of the lease. Penalties payable on cancellation of leases are charged to the statement of comprehensive income in the period in which the penalties become payable.

1.22 Finance leases

Leases where the Group has substantially all the risks and rewards of ownership are classified as finance leases. Finance leases are capitalised when the lease commences, at the lower of the fair value of the leased property and the present value of the minimum lease payments.

Each lease payment is allocated between the liability and finance charges so as to achieve a constant rate on the finance balance outstanding. The corresponding lease obligations, net of finance charges, are included in "Borrowings". The interest element of the finance cost is charged to the statement of comprehensive income over the lease period so as to produce a constant periodic rate of interest on the remaining balance of the liability for each period. Assets acquired under finance leases are depreciated to their estimated residual value over the lease term.

2. FINANCIAL RISK MANAGEMENT

The Group's activities expose it to a variety of financial risks. The Group's overall risk management programme focuses on the unpredictability of financial markets and seeks to minimise potential adverse effects on the Group's financial performance. Risk management is carried out by the chief executive officer and financial director under policies approved by the Board of directors. They identify, evaluate and hedge financial risks in close co-operation with the Group's operating units. The Board provides principles for overall risk management, as well as policies covering specific areas, such as foreign currency risk, interest rate risk, credit risk, use of derivative financial instruments, and the investment of excess liquidity.

2.1 Interest rate risk

Interest rate exposures are reviewed regularly. The Group is exposed to interest rate risk on its investments and borrowing facilities, all of which are linked to the prime overdraft rate.

Had interest rates for the year been 0,5 percentage point higher or lower and been applied to the interest-bearing debt and investments at year-end, the profit before taxation for the year would have been lower or higher by R4 098 000 (2013: R3 264 000) on the assumption that all other factors remained constant.

2.2 Foreign currency risk

The Group has no significant foreign currency risk. Certain balances arising on material transactions denominated in foreign currencies are economically hedged through the use of forward exchange contracts. At 28 February 2014, the Group had accounts receivable to the value of US\$332 116 denominated in foreign currency (2013: US\$1 544 764), and had trade payables to the value of US\$917 237 (2013: US\$406 238). No portion of this (2013: nil) was hedged through the use of forward exchange contracts. These trade payables will be settled within the next 12 months. Had the South African Rand been 5% weaker or stronger against the US Dollar and the Euro at year-end, the profit before taxation for the year would have been lower or higher by R316 000 (2013: R481 000).

2.3 Credit risk

The Group's credit risk lies principally in its trade receivables. These comprise a number of major banks which finance vehicle sales, together with a large, wide-spread customer base. Regular credit assessments of customers are conducted. All amounts receivable are subject to the Group's standard credit terms and are due within a period of 1 to 60 days after sale. There are no significant concentrations of credit risk.

Cash and cash equivalents are placed only with major financial institutions with secure credit ratings.

2.4 Equity price risk

The Group has no direct exposure to any equity price risk.

2.5 Liquidity risk

The Group manages its liquidity risk by regularly monitoring its projected cash flow requirements against its cash resources and unutilised borrowing facilities. At year-end the Group's position was as follows:

	2014 R'000	2013 R'000
Cash resources	308 480	334 931

In terms of its memorandum of incorporation the Company has unlimited borrowing powers.

The expected maturity of all significant financial liabilities is disclosed in the relevant notes to the financial statements. These liabilities are expected to be settled from the proceeds of realisation of current assets.

2.6 Capital risk

The Group's objectives when managing capital are to safeguard its ability to continue as a going concern in order to provide returns for shareholders and benefits for other stakeholders, and to maintain an optimal capital structure to reduce the cost of capital.

In order to maintain or adjust the capital structure, the Group may adjust the amount of dividends paid to shareholders, return capital to shareholders, issue or repurchase shares or sell assets to reduce debt.

3. SIGNIFICANT ACCOUNTING JUDGEMENTS AND ESTIMATES

The preparation of financial statements in conformity with IFRS requires management to make judgements, estimates and assumptions that may affect the application of policies and reported amounts of assets, liabilities, income and expenses. The estimates will, by definition, rarely equal the actual results achieved. The estimates and associated assumptions are based on historical experience and various other factors that are believed to be reasonable under the circumstances, the results of which form the basis of making judgements about the carrying values of assets and liabilities that are not readily apparent from other sources. The estimates and judgements that have a significant risk of causing a material adjustment to the carrying amounts of assets and liabilities are discussed below.

The estimates and underlying assumptions are reviewed on an ongoing basis. Revisions to accounting estimates are recognised in the period in which the estimate is revised if the revision affects only that period, or in the period of the revision and future periods if the revision affects both current and future periods.

3.1 Impairment of goodwill

The Group tests annually whether goodwill has suffered any impairment, in accordance with the accounting policy stated in note 1.5. The recoverable amounts of cash-generating units have been determined based on value-in-use calculations. These calculations use projections based on financial budgets approved by management. The value-in-use calculation uses estimates and assumptions made by management. Management determines budgeted operating profit based on past performance and future expectations. The weighted average growth rates are consistent with the forecasts used in industry reports. The discount rates used reflect specific risks relating to the relevant cash-generating units.

3.2 Consolidation of entities in which the Group holds less than 50%

The Group has applied IFRS 10, 'Consolidated Financial Statements' in determining whether to consolidate its investment in Main Street 445 Proprietary Limited ("Main Street"). The Group has determined that, even though it does not own any ordinary equity shares in Main Street, an agreement signed by the Company, Thebe Investment Corporation Limited and Main Street does enable the Company to control the activities of Main Street, and to earn variable returns therefrom. As a result, Main Street has been consolidated in the financial statements of the Group.

3.3 Consolidation of underwriting entities

The Group has applied IFRS 10, 'Consolidated Financial Statements' in determining whether to consolidate its investment in various entities through which it conducts insurance underwriting activities. The Group has determined that the entities do not constitute "deemed separate entities" as envisaged in IFRS 10, and have not been consolidated.

3.4 Equity compensation plans

The terms of the Group's Share Appreciation Rights Scheme 2010 ("the Scheme") permits settlement in cash in certain circumstances. During the year under review, the first year of vesting of the rights granted in 2010, the majority of participants elected a cash settlement. However, the Board has determined that, in future, cash settlement will only be permitted in extreme circumstances. On this basis the Group will continue to account for the Scheme on an equity-settled basis.

4. PLANT AND EQUIPMENT

4.1 Details of plant and equipment

		Total R'000	Lease- hold improve- ments R'000	Plant and machinery R'000	Furniture and office equip- ment R'000	Car hire fleet and other motor vehicles R'000
	GROUP At 28 February 2014 Cost Accumulated depreciation	894 412 (246 844)	55 345 (27 867)	59 720 (42 788)	97 417 (70 967)	681 930 (105 222)
	Net book value Less: vehicles transferred to current assets	647 568 (572 765)	27 478 –	16 932 –	26 450 –	576 708 (572 765)
	Non-current portion	74 803	27 478	16 932	26 450	3 943
	At 28 February 2013 Cost Accumulated depreciation	801 161 (212 196)	46 785 (20 109)	52 462 (37 764)	92 065 (68 468)	609 849 (85 855)
	Net book value Less: vehicles transferred to current assets	588 965 (520 162)	26 676 –	14 698 -	23 597 –	523 994 (520 162)
	Non-current portion	68 803	26 676	14 698	23 597	3 832
	COMPANY: Nil					
4.2	Reconciliation of movement GROUP Net book value 29 February 2012 - non-current - current Additions Disposals Depreciation charge	58 537 467 376 430 723 (269 047) (98 624)	16 060 - 17 422 (320) (6 486)	16 094 - 5 738 (359) (6 775)	23 501 - 10 605 (392) (10 117)	2 882 467 376 396 958 (267 976) (75 246)
	Net book value 28 February 2013 – non-current – current Additions Disposals Depreciation charge	68 803 520 162 465 240 (299 092) (107 545)	26 676 - 9 857 (352) (8 703)	14 698 - 10 714 (1 557) (6 923)	23 597 - 14 567 (1 304) (10 410)	3 832 520 162 430 102 (295 879) (81 509)
	Net book value 28 February 2014 – non-current – current	74 803 572 765	27 478 -	16 932 –	26 450 –	3 943 572 765

- **4.3** The insurance replacement value of plant and equipment excluding motor vehicles is R180 000 000 (2013: R165 000 000).
- **4.4** R30 000 000 (2013: R25 000 000) has been budgeted and authorised for capital expenditure in respect of leasehold improvements and the replacement of plant and equipment excluding car hire fleet vehicles. No portion of this was committed at year-end. This amount will be financed from existing cash resources.

			Group 2014 R'000	Group 2013 R'000
4.	PLAI	NT AND EQUIPMENT continued		
	4.5	Depreciation is recognised in the statement of comprehensive income as follows:		
		– Cost of sales	79 583	73 207
		– Selling and administration expenses	27 962	25 417
			107 545	98 624
	4.6	Car hire fleet vehicles aggregating R572 765 000 (2013: R520 162 000) have been pledged as security for interest-bearing borrowings aggregating R622 962 000 (2013: R563 116 000).		
5.	G00	DWILL		
	5.1	Cost Accumulated impairment	155 473 (80 501)	155 473 (80 501)
		Net book value at end of year	74 972	74 972
	5.2	Net book value at beginning of year Amounts impaired during year	74 972 –	89 972 (15 000)
		Net book value at end of year	74 972	74 972

5.3 Goodwill acquired through business combinations has been attributed to individual cash-generating units ("CGUs").

The carrying value of goodwill is subject to annual impairment testing using the value-in-use method. Detailed operating budgets for the 2015 year formed the basis of projected cash flows. In respect of the CGUs with attributable goodwill, the budgets contained average sales volume growth of 4% (2013: 4%). In respect of the forecast years two to five, growth of between 4% and 5% (2013: 4% and 5%) per annum was predicted, and a discount rate of between 13% and 14% (2013: 13% and 14%) applied. On this basis, the value-in-use calculations indicated that the calculated value of goodwill of each CGU exceeded its carrying value and no impairment charge was necessary at 28 February 2014.

- **5.4** The cash flows of the CGUs were stress-tested by adversely amending the parameters listed above. Neither parameter change had an impact on the outcomes.
- 5.5 Amounts impaired are shown separately on the face of the statement of comprehensive income.

			Company 2014 R'000	Company 2013 R'000
6.	INVE	ESTMENTS		
	6.1	Main Street 445 Proprietary Limited Cost at acquisition	124 387	124 387
		Discount on initial recognition Reversal recognised	(21 409)	(21 409)
		Prior yearsCurrent year	18 000 3 409	15 000 3 000
			-	(3 409)
		Dividends accrued	62 999	113 635
		Amortised cost at end of year Less: current portion	187 386 -	234 613 (1 000)
		Non-current portion	187 386	233 613

- 6.2 The investment in Main Street 445 Proprietary Limited ("Main Street") comprises 124 387 'C' redeemable cumulative preference shares of R0,00001 each issued at a premium of R999,9999 each. The preference shares accrue a semi-annual dividend providing a dividend yield to the holder on the unredeemed capital and accrued dividends equivalent to the prime overdraft rate. Main Street is wholly-owned by Thebe Investment Corporation ("TIC"). This investment was made in support of the BEE transaction concluded with TIC in October 2006.
- **6.3** A discount of R21 409 000 was applied when the investment was initially recognised at fair value on acquisition date. This discount is reversed through the statement of comprehensive income over the initially-estimated period of settlement of the investment.

		Group 2014 R'000	Group 2013 R'000
DEI	ERRED TAXATION		
7.1	Balance at beginning of year	45 707	49 964
	Movements during year:		
	Temporary differences	600	(4 257)
	Release following exercise of share appreciation rights	336	_
	Balance at end of year	46 643	45 707
7.2	,	4.003	1.063
	Impairment of receivables Lease liabilities	1 992 27 250	1 962 29 133
	Taxation allowances		
		(6 719) 16 500	(7 828) 12 517
	Accruals and provisions Assessed losses	98	12517 606
	Receipts in advance	6 595	6 717
	Share-based payment reserve	927	2 610
	Prepayments	- -	(10)
		46 643	45 707

7.3 The movement on the deferred taxation account was as follows:

	Closing balance 28 February 2014 R'000	Movement during the year 2014 R'000	Closing balance 28 February 2013 R'000	Movement during the year 2013 R'000	Closing balance 29 February 2012 R'000
Impairment of receivables	1 992	30	1 962	305	1 657
Lease liabilities	27 250	(1 883)	29 133	(1 170)	30 303
Taxation allowances	(6 719)	1 109	(7 828)	(2 584)	(5 244)
Accruals and provisions	16 500	3 983	12 517	2 602	9 9 1 5
Assessed losses	98	(508)	606	(6 347)	6 953
Receipts in advance	6 595	(122)	6 717	1 845	4 872
Share-based payment reserve	927	(1 683)	2 610	1 102	1 508
Prepayments	-	10	(10)	(10)	_
Total	46 643	936	45 707	(4 257)	49 964

		Group 2014 R'000	Group 2013 R'000
7.4	Movement during the year Less: release following exercise of share appreciation rights	936 (336)	(4 257) –
	Statement of comprehensive income movement	600	(4 257)

7.5 At 28 February 2014, certain subsidiaries had assessable losses aggregating R35 355 600 (2013: R29 992 000) against which no deferred taxation asset has been raised as the future generation of taxable income by those companies is not assured beyond reasonable doubt.

		Company 2014 R'000	Company 2013 R'000
8.	INVESTMENT IN SUBSIDIARY		
	8.1 Shares, at cost less amounts impaired	1	1
	Amount owing by subsidiary	256 092	297 565
		256 093	297 566

- **8.2** Financial information in respect of Group subsidiaries is stated on page 78.
- **8.3** The amount owing by subsidiary is unsecured, earns interest at 2% above the prime overdraft rate and has no fixed repayment terms.
- **8.4** Costs of impairment of investments in subsidiaries are charged to the statement of comprehensive income under the heading "selling and administration expenses".

		Group 2014 R'000	Group 2013 R'000
INVE	ENTORIES		
9.1	Inventories have been valued as stated in note 1.9 and comprise:		
	– new vehicles	648 056	606 958
	– new marine craft	24 660	44 652
	– used and demonstration vehicles	485 091	469 701
	– used and demonstration marine craft	1 040	3 460
	– parts and accessories	42 376	49 984
	– petrol, oils and other inventory	13 354	10 213
		1 214 577	1 184 968
9.2	Inventories of new and demonstration vehicles aggregating R795 213 000 (2013: R742 399 000) form security for trade payables aggregating R1 000 893 000 (2013: R838 700 000). The cost of inventories sold during the year is recognised as an expense and charged		
9.4	to "cost of sales" in the statement of comprehensive income.		
	and redundancy:		
	– new marine craft	1 675	2 425
	– used and demonstration vehicles	21 815	18 107
	– parts and accessories	6 212	5 107
		29 702	25 639

		Group 2014 R'000	Restated Group 2013 R'000
	DE AND OTHER RECEIVABLES Trade receivables Less: impairment	218 758 (7 747)	201 509 (7 008)
	Other receivables	211 011 52 820	194 501 69 506
		263 831	264 007
10.2	Trade receivables are primarily in respect of vehicle, marine craft, car hire, parts and workshop sales. These amounts are subject to the Group's standard credit terms and are due within a period of 1 to 60 days after year-end. No interest is charged on these accounts and there are no significant concentrations of credit risk.		
10.3	Other receivables comprise primarily incentive and warranty claims payable by motor manufacturers, deposits and payments in advance.		
10.4	The carrying value of trade and other receivables approximates their fair value, as the impact of discounting is not significant.		
10.5	Trade receivables can be analysed as follows: 0 to 30 days, neither overdue nor impaired	157 616	146 734
	31 to 60 days, overdue less than 61 days and impaired Impairment	38 826 (364)	33 634 (219)
		38 462	33 415
	61 to 90 days, overdue more than 60, less than 91 days and impaired Impairment	6 992 (964)	9 572 (961)
		6 028	8 6 1 1
	91+ days, overdue more than 90 days and impaired Impairment	15 324 (6 419)	11 569 (5 828)
		8 905	5 741
	Total Impairment	218 758 (7 747)	201 509 (7 008)
		211 011	194 501
10.6	The movement in the allowance for impairment is as follows: At beginning of year Written off during year Increase in impairment	7 008 (2 653) 3 392	6 680 (4 484) 4 812
	At end of year	7 747	7 008

10.7 The net movement in the allowance for impairment and the charge for bad and doubtful debts for the year has been included under "selling and administration expenses" in the statement of comprehensive income.

NOTES TO THE FINANCIAL STATEMENTS for the year ended 28 February 2014

		Group 2014 R'000	Restated Group 2013 R'000	Company 2014 R'000	Company 2013 R'000
11.	CASH AND CASH EQUIVALENTS				
	Bank balances	308 480	334 931	175 414	292 257
	The effective interest rate earned on bank balances was 4% (2013: 4%).				
12.	SHARE CAPITAL				
	12.1 Preference share capital Authorised 1 032 400 7,5% 'C' redeemable cumulative preference shares of R1 each Issued Nil shares				
	12.2 Ordinary share capital Authorised 143 590 560 ordinary shares of no par value Issued				
	At beginning of year – 108 824 573 shares Issued – 248 925 (2013: 626 000) shares Repurchased – 15 400 000 shares Transfer from share-based payment reserve	29 500 1 274 (3 357) 377	25 438 3 144 – 918	29 500 1 274 (3 357) 377	25 438 3 144 – 918
	At end of year – 93 673 498 shares	27 794	29 500	27 794	29 500
	12.3 During 2001 shareholders approved the introduction of an employee share incentive scheme. In terms of the scheme 20% of the Company's issued shares, less those shares that are subject to the terms and conditions of the Combined Motor Holdings Limited Share Trust, were made available to issue to employees as option shares. Share options which have been granted to date, and which have now fully vested, net of options which have matured and been exercised, are as follows ('000 shares):				
	– October 2004 at R5,12 per share	2 262	2 510	2 262	2 510
	12.4 Details of the share options are ('000 shares): Granted at beginning of year Taken up during year	2 510 (248)	3 136 (626)	2 510 (248)	3 136 (626)
	Granted at end of year	2 262	2 510	2 262	2 510

		Group 2014 R'000	Group 2013 R'000	Company 2014 R'000	Company 2013 R'000
3.	SHARE-BASED PAYMENT RESERVE Share option scheme 2001 Share appreciation rights scheme 2010	3 325 11 116	3 702 9 322	3 325 -	3 702 -
		14 441	13 024	3 325	3 702
	 13.1 Share option scheme 2001 13.1.1 During October 2004, the Group granted 12 employees the option to acquire a total of 4 350 000 shares at R5,12 per share. All the options were exercised immediately and have now fully vested. 13.1.2 A reconciliation of the movement in the number of share options is as follows ('000 shares): Outstanding at beginning of year Taken up during year 	2 510 (248)	3 116 (606)	2 510 (248)	3 116 (606)
	Outstanding at end of year	2 262	2 510	2 262	2 510
	13.1.3 The amounts recognised in the financial statements for these share-based payment transactions are as follows: Balance at beginning of year Transferred to share capital	3 702 (377)	4 620 (918)	3 702 (377)	4 620 (918)
	Balance at end of year	3 325	3 702	3 325	3 702

13.2 Share appreciation rights scheme 2010

13.2.1 On 1 June 2010, the Group introduced the Combined Motor Holdings Limited Share Appreciation Rights Scheme 2010 ("the scheme"). Under the scheme, participating employees are awarded the right to receive shares equal in value to the difference between the exercise price and the grant price. The employee therefore participates in the share price appreciation of the Company. The vesting of the right is conditional on the achievement of Group performance levels over a performance period. Details of the rights granted are recorded on page 62.

13. SHARE-BASED PAYMENT RESERVE continued

13.2 Share appreciation rights scheme 2010 continued

13.2.1 continued

Grant date	Grant price	Expiry date	Number of rights at 1 March 2013 '000	Rights granted during the year '000	Rights exercised during the year '000	Rights forfeited during the year '000	Number of rights at 28 February 2014 '000
June 2010	R10,31	Dec 2013	1 043	-	1 043	_	-
June 2010	R10,31	Dec 2014	1 043	_	_	-	1 043
June 2010	R10,31	Dec 2015	1 044	_	_	_	1 044
			3 130	_	1 043	-	2 087
June 2011	R11,48	Dec 2014	140	_	_	_	140
June 2011	R11,48	Dec 2015	140	_	_	_	140
June 2011	R11,48	Dec 2016	140	_	_	_	140
			420	_	_	-	420
June 2012	R10,84	Dec 2015	316	_	_	_	316
June 2012	R10,84	Dec 2016	317	_	_	_	317
June 2012	R10,84	Dec 2017	317	_	_	_	317
			950	_	_	_	950
June 2013	R13,70	Dec 2016	_	390	_	_	390
June 2013	R13,70	Dec 2017	_	390	_	_	390
June 2013	R13,70	Dec 2018	_	390	_	_	390
			_	1 170	_	_	1 170
			4 500	1 170	1 043	_	4 627

The Group has used a Black-Scholes model to determine the fair value of the share appreciation rights (SARs). The model used the following parameters:

Grant price The grant price at which the SAR is issued, being the 30-day weighted average

share price quoted on the JSE Limited on the grant date

Share price at grant date The closing share price as quoted by the JSE Limited at grant date

Expected option life Between 3,25 and 5,25 years

Risk-free rate Between 7,6% and 7,9%

Annualised volatility Between 38,8% and 49,1% based on historic volatility determined by the

statistical analysis of daily share price movements over the past three years

Dividend yield Between 3,4% and 3,6% based on historic dividend payments over the three

years prior to the grant date

Vesting 1 183 000 on 1 June 2014 (rights expire on 1 December 2014)

1 500 000 on 1 June 2015 (rights expire on 1 December 2015) 847 000 on 1 June 2016 (rights expire on 1 December 2016) 707 000 on 1 June 2017 (rights expire on 1 December 2017) 390 000 on 1 June 2018 (rights expire on 1 December 2018)

Performance conditions Compound real growth in headline earnings per share of the Company

Non-market conditions Growth in headline earnings per share

Market conditions No market conditions

13. SHARE-BASED PAYMENT RESERVE continued

13.2 Share appreciation rights scheme 2010 continued

13.2.1 continued

Estimated fair value per right at grant date

Expiry date 1 December 2014: R1,33

Expiry date 1 December 2015: R1,33

Grant date: June 2011

Expiry date 1 December 2014: R0,93

Expiry date 1 December 2015: R1,29

Expiry date 1 December 2016: R1,50

Grant date: June 2012

Expiry date 1 December 2015: R0,98

Expiry date 1 December 2016: R1,12

Expiry date 1 December 2017: R1,42

Grant date: June 2013

Expiry date 1 December 2016: R0,75

Expiry date 1 December 2017: R0,85

Expiry date 1 December 2018: R1,12

Average remaining life

Between 0,5 and 4,75 years

Grant date: June 2010

	Group 2014 R'000	Group 2013 R'000
13.2.2 The amounts recognised in the financial statements for these share-based payment transactions are as follows:		
Balance at beginning of year	9 322	5 386
Charged as "selling and administration expenses" during year	3 976	3 936
Released during year following exercise of share appreciation rights	(2 182)	-
Balance at end of year	11 116	9 322

13.2.3 The total cost of the rights, as reflected by the model, is R19 537 000, which will be charged to the statement of comprehensive income as follows:

	R'000
2011	2 301
2012	3 085
2013	3 936
2014	3 976
2015	3 041
2016	1 786
2017	953
2018	393
2019	66
	19 537

13.2.4 During the year 1 043 000 (2013: nil) rights were exercised at a time when the 30-day weighted average share price quoted on the JSE Limited was R13,50.

Current portion 4 193 7.2 A 193 11.1 14.2 The advance from non-controlling shareholders of subsidiaries is interest-free. It is repayable as follows: Next 12 months Months 13 to 24 - 36 4 193 11.1 14.3 The non-controlling shareholders of subsidiaries are related parties of the Company. 15. INSURANCE RECEIVABLE/(PAYABLE) 15.1 Undenwriting activities are conducted through special purpose entities on commercial terms and conditions and at market rates. The Group sells insurance policies to customers who enter into credit agreements in respect of vehicle purchases. The risks covered include life, disability and retrenchment during the period of the credit agreements. The Group also sells extended warranty cover in respect of vehicles and components thereof. Underwriting reserves held by the Group in respect of these risks are based on independent actuarial calculations. 15.2 Statement of comprehensive income effect: - gross written premium - investment income - (Increase)/decrease in assurance funds - claims paid - claims paid - other expenses - profit before taxation 15.3 Reflected in the statement of financial position as: - insurance receivable - insurance payable 16. LEASE LIABILITIES At beginning of year Movement during year (7 570) At end of year				Group 2014 R'000	Restated Group 2013 R'000
Current portion 4 193 7.2 14.2 The advance from non-controlling shareholders of subsidiaries is interest-free. It is repayable as follows: Next 12 months Months 13 to 24 - 3.5 14.3 The non-controlling shareholders of subsidiaries are related parties of the Company. 15. INSURANCE RECEIVABLE/(PAYABLE) 15.1 Underwriting activities are conducted through special purpose entities on commercial terms and conditions and at market rates. The Group sells insurance policies to customers who enter into credit agreements in respect of vehicle purchases. The risks covered include life, disability and retrenchment during the period of the credit agreements. The Group also sells extended warranty cover in respect of vehicles and components thereof. Underwriting reserves held by the Group in respect of these risks are based on independent actuarial calculations. 15.2 Statement of comprehensive income effect: - gross written premium - investment income - (increase)/decrease in assurance funds - claims paid - claims paid - other expenses - profit before taxation - 14 492 - 10 1 15.3 Reflected in the statement of financial position as: - insurance receivable - insurance payable - insurance payable - 18 0.39 - 10 6.573 - 1111 - 112 11.1 14.2 The advance from non-controlling shareholders of subsidiaries is interest-free. It is repayable - 10 6.573 - 1111 - 112 14.2 The advance from non-controlling shareholders of subsidiaries is interest-free. It is repayable - 19 10 10 10 10 10 10 10 10 10 10 10 10 10	14.	ADVA	NCE FROM NON-CONTROLLING SHAREHOLDERS OF SUBSIDIARIES		
14.2 The advance from non-controlling shareholders of subsidiaries is interest-free. It is repayable as follows: Next 12 months Months 13 to 24 14.3 The non-controlling shareholders of subsidiaries are related parties of the Company. 15. INSURANCE RECEIVABLE / (PAYABLE) 15.1 Underwriting activities are conducted through special purpose entities on commercial terms and conditions and at market rates. The Group sells insurance policies to customers who enter into credit agreements in respect of vehicle purchases. The risks covered include life, disability and retrenchment during the period of the credit agreements. The Group salos sells extended warranty cover in respect of vehicles and components thereof. Underwriting reserves held by the Group in respect of these risks are based on independent actuarial calculations. 15.2 Statement of comprehensive income effect: - gross written premium - investment income - (increase)/decrease in assurance funds - claims paid - other expenses - profit before taxation 15.3 Reflected in the statement of financial position as: - insurance receivable - insurance payable 18 039 10 (2 6) 16. LEASE LIABILITIES At beginning of year Movement during year (7 570) (4 6) At end of year		14.1		- /, 193	3 938 7 255
14.2 The advance from non-controlling shareholders of subsidiaries is interest-free. It is repayable as follows: Next 12 months Months 13 to 24 14.3 The non-controlling shareholders of subsidiaries are related parties of the Company. 15. INSURANCE RECEIVABLE/(PAYABLE) 15.1 Underwriting activities are conducted through special purpose entities on commercial terms and conditions and at market rates. The Group sells insurance policies to customers who enter into credit agreements in respect of vehicle purchases. The risks covered include life, disability and retrenchment during the period of the credit agreements. The Group also sells extended warranty cover in respect of vehicles and components thereof. Underwriting reserves held by the Group in respect of these risks are based on independent actuarial calculations. 15.2 Statement of comprehensive income effect: - gross written premium - investment income - (increase)/decrease in assurance funds - (increase)/decrease in assurance funds - (alims paid - other expenses - profit before taxation 15.3 Reflected in the statement of financial position as: - insurance receivable - insurance payable 106 573 1111 At end of year Movement during year At end of year 99 003					11 193
repayable as follows: Next 12 months Months 13 to 24 - 35 4 193 11.3 14.3 The non-controlling shareholders of subsidiaries are related parties of the Company. 15. INSURANCE RECEIVABLE/(PAYABLE) 15.1 Underwriting activities are conducted through special purpose entities on commercial terms and conditions and at market rates. The Group sells insurance policies to customers who enter into credit agreements in respect of vehicle purchases. The risks covered include life, disability and retrenchment during the period of the credit agreements. The Group also sells extended warranty cover in respect of vehicles and components thereof. Underwriting reserves held by the Group in respect of these risks are based on independent actuarial calculations. 15.2 Statement of comprehensive income effect: - gross written premium - investment income 1 1384 - (Increase)/decrease in assurance funds - (Increase)/decrease in assurance funds - (Id 686) (38 - (22 909) (72 - profit before taxation 15.3 Reflected in the statement of financial position as: - insurance receivable - insurance payable 16. LEASE LIABILITIES At beginning of year Movement during year 4 tend of year 99 003 106				55	
Months 13 to 24		14.2			
14.3 The non-controlling shareholders of subsidiaries are related parties of the Company. 15. INSURANCE RECEIVABLE/(PAYABLE) 15.1 Underwriting activities are conducted through special purpose entities on commercial terms and conditions and at market rates. The Group sells insurance policies to customers who enter into credit agreements in respect of vehicle purchases. The risks covered include life, disability and retrenchment during the period of the credit agreements. The Group also sells extended warranty cover in respect of vehicles and components thereof. Underwriting reserves held by the Group in respect of these risks are based on independent actuarial calculations. 15.2 Statement of comprehensive income effect: - gross written premium - investment income 1 384 - (increase)/decrease in assurance funds - (lairns paid - (the final spaid				4 193	7 255
14.3 The non-controlling shareholders of subsidiaries are related parties of the Company. 15. INSURANCE RECEIVABLE/(PAYABLE) 15.1 Underwriting activities are conducted through special purpose entities on commercial terms and conditions and at market rates. The Group sells insurance policies to customers who enter into credit agreements in respect of vehicle purchases. The risks covered include life, disability and retrenchment during the period of the credit agreements. The Group also sells extended warranty cover in respect of vehicles and components thereof. Underwriting reserves held by the Group in respect of these risks are based on independent actuarial calculations. 15.2 Statement of comprehensive income effect: - gross written premium - investment income 1 384 - (Increase)/decrease in assurance funds - (Increase)/decrease in assurance funds - claims paid - other expenses - profit before taxation 14 492 10 1 15.3 Reflected in the statement of financial position as: - insurance receivable - insurance receivable - insurance payable 106 573 1111 Movement during year At end of year 99 003 106 5			Months 13 to 24	-	3 938
15. INSURANCE RECEIVABLE/(PAYABLE) 15.1 Underwriting activities are conducted through special purpose entities on commercial terms and conditions and at market rates. The Group sells insurance policies to customers who enter into credit agreements in respect of vehicle purchases. The risks covered include life, disability and retrenchment during the period of the credit agreements. The Group also sells extended warranty cover in respect of vehicles and components thereof. Underwriting reserves held by the Group in respect of these risks are based on independent actuarial calculations. 15.2 Statement of comprehensive income effect: - gross written premium - investment income 1 384 - (increase)/decrease in assurance funds - claims paid - other expenses - profit before taxation 14 492 10 1 15.3 Reflected in the statement of financial position as: - insurance receivable - insurance payable 18 039 1 06 573 At beginning of year Movement during year 106 573 1111 At end of year				4 193	11 193
15.1 Underwriting activities are conducted through special purpose entities on commercial terms and conditions and at market rates. The Group sells insurance policies to customers who enter into credit agreements in respect of vehicle purchases. The risks covered include life, disability and retrenchment during the period of the credit agreements. The Group also sells extended warranty cover in respect of vehicles and components thereof. Underwriting reserves held by the Group in respect of these risks are based on independent actuarial calculations. 15.2 Statement of comprehensive income effect: - gross written premium - investment income - (increase)/decrease in assurance funds - (increase)/decrease in assurance funds - other expenses - profit before taxation 15.3 Reflected in the statement of financial position as: - insurance receivable - insurance receivable - insurance payable 18 039 10 573 At beginning of year Movement during year At end of year 99 003 106 573 At end of year		14.3	The non-controlling shareholders of subsidiaries are related parties of the Company.		
terms and conditions and at market rates. The Group sells insurance policies to customers who enter into credit agreements in respect of vehicle purchases. The risks covered include life, disability and retrenchment during the period of the credit agreements. The Group also sells extended warranty cover in respect of vehicles and components thereof. Underwriting reserves held by the Group in respect of these risks are based on independent actuarial calculations. 15.2 Statement of comprehensive income effect: - gross written premium - investment income - (increase)/decrease in assurance funds - (laims paid - other expenses - profit before taxation 15.3 Reflected in the statement of financial position as: - insurance receivable - insurance receivable - insurance payable 18 039 10 573 At beginning of year Movement during year At end of year 99 003 106 5	15.	INSU	RANCE RECEIVABLE/(PAYABLE)		
respect of vehicle purchases. The risks covered include life, disability and retrenchment during the period of the credit agreements. The Group also sells extended warranty cover in respect of vehicles and components thereof. Underwriting reserves held by the Group in respect of these risks are based on independent actuarial calculations. 15.2 Statement of comprehensive income effect: - gross written premium - investment income - (increase)/decrease in assurance funds - claims paid - other expenses - profit before taxation 15.3 Reflected in the statement of financial position as: - insurance receivable - insurance receivable - insurance payable 16. LEASE LIABILITIES At beginning of year Movement during year At end of year 99 003 106 5		15.1			
thereof. Underwriting reserves held by the Group in respect of these risks are based on independent actuarial calculations. 15.2 Statement of comprehensive income effect: - gross written premium - investment income - (increase)/decrease in assurance funds - claims paid - other expenses - profit before taxation 15.3 Reflected in the statement of financial position as: - insurance receivable - insurance payable 16. LEASE LIABILITIES At beginning of year Movement during year At end of year 99 003 106 5			respect of vehicle purchases. The risks covered include life, disability and retrenchment		
independent actuarial calculations. 15.2 Statement of comprehensive income effect: - gross written premium - investment income - (increase)/decrease in assurance funds - claims paid - other expenses - profit before taxation 15.3 Reflected in the statement of financial position as: - insurance receivable - insurance payable 16. LEASE LIABILITIES At beginning of year Movement during year At end of year 15.2 Statement of comprehensive income effect: 60 910 20 5 30 5 40 910 20 5 41 86 910 20 5 41 86 910 20 5 41 86 910 20 5 41 86 910 20 5 41 86 910 20 5 41 86 910 20 5 41 86 910 20 5 41 86 910 20 5 41 86 910 20 7 20 7 21 86 910 20 86 910 20 910					
- gross written premium - investment income - (increase)/decrease in assurance funds - claims paid - other expenses - profit before taxation 15.3 Reflected in the statement of financial position as: - insurance receivable - insurance payable 16. LEASE LIABILITIES At beginning of year Movement during year At end of year At end of year 60 910 20 5 21 56 1384 24 24 24 25 26 27 28 28 29 30 31 31 31 31 31 31 31 31 31 31 31 31 31					
- investment income - (increase)/decrease in assurance funds - (lincrease)/decrease in assurance funds - claims paid - other expenses - profit before taxation 15.3 Reflected in the statement of financial position as: - insurance receivable - insurance payable 18 039 10 15.4 LEASE LIABILITIES At beginning of year Movement during year At end of year 99 003 106 5		15.2	Statement of comprehensive income effect:		
- (increase)/decrease in assurance funds - claims paid - claims paid (14 686) (3 8 6 7 2 909) (7 2 909) (7 2 909) (7 3 90 90) 15.3 Reflected in the statement of financial position as: - insurance receivable - insurance payable 18 039 10 10 10 10 10 10 10 10 10 10 10 10 10 1			g ·		20 583
- claims paid - other expenses - other expenses - profit before taxation 15.3 Reflected in the statement of financial position as: - insurance receivable - insurance payable 18 039 10 16. LEASE LIABILITIES At beginning of year Movement during year At end of year At end of year 106 573 111 1					456 183
- profit before taxation 15.3 Reflected in the statement of financial position as: - insurance receivable - insurance payable 18 039 1 0 0 0 0 0 0 0 0 0 0 0 0 0 0 0 0 0 0				` '	(3 880)
15.3 Reflected in the statement of financial position as: - insurance receivable - insurance payable 18 039 1 0 0 0 0 0 0 0 0 0 0 0 0 0 0 0 0 0 0				` ′	(7 225)
- insurance receivable - insurance payable (2 156) (2 6				14 492	10 117
- insurance payable (2 156) (2 6 16. LEASE LIABILITIES At beginning of year 106 573 111 1 Movement during year (7 570) (4 5) At end of year 99 003 106 5		15.3	·	18 039	1 074
At beginning of year 106 573 111 1 Movement during year (7 570) (4 5 At end of year 99 003 106 5					(2 608)
At beginning of year 106 573 111 1 Movement during year (7 570) (4 5 At end of year 99 003 106 5					
Movement during year (7 570) (4 5 70) At end of year 99 003 106 5 70	16.			106 573	111 167
					(4 594)
Less: current portion (8 759) (9 C		At en	d of year	99 003	106 573
		Less:	current portion	(8 759)	(9 092)
Non-current portion 90 244 97 4		Non-	current portion	90 244	97 481

This liability arose as a result of the implementation of the "straight-line" concept contained in IAS 17, 'Leases'.

			Group 2014 R'000	Restated Group 2013 R'000	Company 2014 R'000	Company 2013 R'000
17.	TRAE	DE AND OTHER PAYABLES				
	17.1	Trade payables	1 123 291	1 004 390	-	- (70
		Accrued expenses	134 723	123 807	534	479
			1 258 014	1 128 197	534	479
	17.2	Trade and other payables comprise primarily trade payables in respect of the purchase of vehicles, marine craft and parts. They are payable according to terms varying between 30 and 180 days.				
	17.3	All payables are interest-free except those in respect of vehicle purchases which bear interest at rates varying between 8,0% and 10,5% per annum (2013: 7,5% and 10%) for the period they are outstanding in excess of an initial interest-free period.				
18.	BORI	ROWINGS				
		Current				
		Car hire fleet liability	622 962	563 116	-	_
	18.2	These borrowings are secured by car hire fleet vehicles classified as current assets (refer note 4.6). The underlying contracts have a maturity of less than one year and bear interest at rates varying between 8,0% and 11,0% per annum (2013: 7,5% and 10,5%), after an initial interest-free period. The carrying amounts of borrowings approximate their fair value, as the impact of discounting is not significant.				
19.		ENUE nue is derived from the various segments of the ness as follows:				
	Retai	il motor	10 261 436	9 311 946	_	-
	Car h		337 439	316 807	-	-
		ne and leisure	127 768	150 756	-	-
		ncial services orate services/other	77 910 26 831	23 150 6 074	- 39 364	- 44 113
			10 831 384	9 808 733	39 364	44 113

NOTES TO THE FINANCIAL STATEMENTS for the year ended 28 February 2014

		Group 2014 R'000	Restated Group 2013 R'000	Company 2014 R'000	Company 2013 R'000
	XPENSES BY NATURE ost of sales	9 162 323	8 246 446	_	-
In	npairment of goodwill	_	15 000	_	_
	Employee benefit expense (note 20.1) Depreciation Auditor's remuneration (note 20.3) Operating lease charges - Properties - Equipment Impairment charge for bad and doubtful debt Foreign exchange (gains)/losses Valuation of derivative financial instrument (Profit)/loss on disposal of plant and equipment Advertising expenses Other expenses	636 386 27 962 4 784 191 808 6 457 3 392 (526) - (115) 55 229 423 460	598 277 25 417 4 537 188 162 6 615 4 812 3 756 (2 263) 542 50 654 376 951	- 63 - - - - - - - 180	- 52 - - - - - - 171
_	elling and administration expenses	1 348 837	1 257 460	243	223
20	D.1 Employee benefit expense Employee costs – selling and administration – workshop labour Pension fund contributions Medical aid contributions Share-based payment expense	570 388 68 797 36 525 25 497 3 976	537 975 63 822 32 898 23 468 3 936	- - - -	- - -
	Total employee benefit expense Less: portion included in "Cost of sales"	705 183 (68 797)	662 099 (63 822)	-	-
	Included in "Selling and administration expenses"	636 386	598 277	_	_
20	D.2 Key management employee benefit expense Short-term employee benefits Share-based payment expense	37 620 2 303 39 923	32 964 2 149 35 113		- - -
	These amounts are included in "Employee benefit expense" above.				
20	Pees for audit Fees for other services	4 702 82	4 449 88	63 -	52 -
		4 784	4 537	63	52

		Group 2014 R'000	Restated Group 2013 R'000	Company 2014 R'000	Company 2013 R'000
21.	OTHER INCOME Fair value discount reversed (note 6)	-	_	3 409	3 000
22.	FINANCE INCOME/FINANCE COSTS Interest paid — trade payables — interest-bearing borrowings — other	(48 853) (40 402) (1)	(36 655) (43 206) (7)	-	
	Interest received – bank	(89 256) 13 295	(79 868) 12 394	9 923	10 460
	– subsidiary – other	- 414	- 141	40 343 –	41 220 –
	Net finance cost	13 709 (75 547)	12 535 (67 333)	50 266 50 266	51 680 51 680
23.	TAX EXPENSE 23.1 South African normal taxation - current year - prior year adjustment - deferred – current year	75 757 88 (600) 75 245	61 268 155 4 257 65 680	14 036 - - 14 036	14 436 - - 14 436
		%	%	%	%
	23.2 Reconciliation of rate of taxation Statutory rate Adjusted for:	28,0	28,0	28,0	28,0
	Disallowable expenditure Exempt income and allowances Assessed losses	1,0 (0,6) 2,4	2,4 (0,6) (0,4)	– (12,9) –	– (13,4) –
	Effective rate	30,8	29,5	15,1	14,6

24. EARNINGS PER SHARE

- **24.1** Basic earnings and headline earnings per share are based on total profit and comprehensive income, and headline earnings attributable to equity holders of the Company respectively, and are calculated using the weighted average of 108 057 000 (2013: 108 531 000) shares in issue during the year.
- **24.2** On the assumption that all of the share options referred to in note 12.4 are taken up by employees, earnings and headline earnings per share will be diluted.

The number of shares used to calculate diluted earnings and headline earnings per share is determined by adding to the weighted average number of shares in issue the number of shares that could have been purchased using the value representing the discount between the price at which the option shares were granted and the year-end value of the existing shares. No adjustment is made to total profit or headline earnings.

		Group 2014 R'000	Restated Group 2013 R'000
	Weighted average number of shares in issue during year ('000 shares) Adjustment for option shares	108 057 1 335	108 531 1 555
	Weighted average number of shares for dilution calculation	109 392	110 086
24.3	Reconciliation of headline earnings Total profit and comprehensive income Non-trading items:	169 432	156 814
	 impairment of goodwill (profit)/loss on sale of plant and equipment gross impact of income tax 	– (115) 32	15 000 542 (152)
	Headline earnings	169 349	172 204
	Attributable to: Equity holders of the Company Non-controlling interest	169 357 (8)	172 200 4
		169 349	172 204
24.4	Earnings per share (cents)		
	Basic Diluted basic Headline Diluted headline	156,8 154,9 156,7 154,8	144,5 142,4 158,7 156,4

		Group 2014 R'000	Restated Group 2013 R'000	Company 2014 R'000	Restated Company 2013 R'000
	CASH GENERATED FROM OPERATIONS Operating profit	320 224	289 827	42 530	46 890
	Adjustments for non-cash items: Dividend accrued	320 224	203027	(19 364)	(44 113)
	Movement in lease liabilities	(7 570)	(4 594)	(15 504)	(44 115)
	Movement in share-based payment reserve	3 976	3 936	_	_
	Depreciation . ,	107 545	98 624	_	_
	Valuation of derivative financial liability	_	(1 778)	-	_
	(Profit)/loss on sale of plant and equipment	(115)	542		_
	Fair value discount reversed	_	_	(3 409)	(3 000)
	Impairment of goodwill	-	15 000	-	_
	Sale of car hire fleet vehicles Purchase of car hire fleet vehicles	294 102 (427 013)	267 426 (393 646)	_	_
	Purchase of car fille fleet vehicles	` '	` '		
		291 149	275 337	19 757	(223)
	Working capital changes:				
	Inventories	(29 609)	(183 496)	_	-
	Trade and other receivables	176	(51 339) 107 776	- 55	- 10
	Trade and other payables Borrowings	129 817 59 846	37 348	-	19 _
	Borrowing 5	160 230	(89 711)	55	19
	Cash generated from operations	451 379	185 626	19 812	(204)
	TAXATION PAID Taxation paid is reconciled to the amounts disclosed in the statements of comprehensive income as follows:				
	Amounts unpaid at beginning of year Amounts charged to the statements of	(2 266)	(7 467)	(296)	(2 989)
	comprehensive income	(75 845)	(61 423)	(14 036)	(14 436)
	Amounts unpaid at end of year	22 056	2 266	1 245	296
		(56 055)	(66 624)	(13 087)	(17 129)
27.	NON-CONTROLLING SHAREHOLDERS OF SUBSIDIARIES				
	Repayment of loans	(7 000)	(4 759)		
	Payment of lividends	(7 000)	(4 755)		
	,	(7 000)	(4 909)		
	DIVIDENDS PAID				
	Ordinary dividends				
	Dividend number 51	(30 541)	_	(30 541)	-
	Dividend number 50	(54 485)	- /27.20C\	(54 485)	- /27.20C\
	Dividend number 49 Dividend number 48	_	(27 206) (38 996)	_	(27 206) (38 996)
		(85 026)	(66 202)	(85 026)	(66 202)

NOTES TO THE FINANCIAL STATEMENTS for the year ended 28 February 2014

		Group 2014 R'000	Restated Group 2013 R'000	Company 2014 R'000	Company 2013 R'000
29.	RELATED PARTY TRANSACTIONS 29.1 During the year a number of subsidiary companies occupied properties which are owned directly or indirectly by various directors of the Company.				
	Rentals paid during the year amounted to	67 289	61 249	-	_
	The directors are of the opinion that the terms and conditions of the rental agreements approximate those available in the open market.				
	29.2 Other transactions conducted and balances with related companies were as follows:				
	Dividends received - Main Street 445 Proprietary Limited (note 6) - inter-group Interest received	- -	- -	(19 364) (20 000)	(44 113) -
	inter-groupDividends paid	-	_	(40 343)	(41 220)
	Main Street 445 Proprietary LimitedChez Investments Proprietary LimitedYear-end balances	- -	59 150	- -	- -
	 advance to subsidiary investment in Main Street 445 Proprietary Limited advance from Thebe Investment Corporation Limited advance from Chez Investments Proprietary Limited 	- - 3 938 255	– – 10 938 255	256 092 187 386 – –	297 565 234 613 – –
	Thebe Investment Corporation Limited and Chez Investments Proprietary Limited are non-controlling shareholders of Group companies.				
30.	COMMITMENTS Operating lease commitments The future minimum lease payments under non-cancellable operating leases are as follows:				
	Next 12 months Years 2 to 5 Years 6+	191 673 416 745 86 585	176 092 377 533 100 837	- - -	- - -
	Less: accrued in statement of financial position	695 003 (99 003)	654 462 (106 573)		- -
	Future expense	596 000	547 889	_	_

31. EMPLOYEE BENEFIT INFORMATION

- **31.1** Membership of motor-related union pension funds is compulsory for certain artisans and other employees, whilst membership of the Group pension fund, Combined Motor Holdings Pension Fund, is available for all other classes of employees commencing employment before the age of 55 years.
- **31.2** During the year under review the Combined Motor Holdings Pension Fund operated as a defined contribution plan governed by the Pension Funds Act.
- **31.3** The Group pays a fixed monthly contribution to these separate legal entities and has no legal or constructive obligation to pay further contributions if the funds do not hold sufficient assets to pay all employees the benefits relating to their employment service.
- **31.4** The Group pays a fixed monthly contribution to various independent medical schemes. It has no post-retirement obligations to employees.

32. SUBSEQUENT EVENT

A dividend (dividend number 52) of 50 cents per share will be paid on Tuesday, 17 June 2014 to members reflected in the share register of the Company at the close of business on the record date, Friday, 13 June 2014. Last day to trade cum dividend is Friday, 6 June 2014. First day to trade ex dividend is Monday, 9 June 2014. Share certificates may not be dematerialised or rematerialised from Monday, 9 June 2014 to Friday, 13 June 2014, both days inclusive.

The number of ordinary shares in issue at the date of the declaration is 93 673 498. Consequently, the gross dividend payable is R46 837 000 and will be distributed from income reserves. There are no STC credits available for utilisation. The dividend will be subject to dividend withholding tax at a rate of 15%, which will result in a net dividend of 42,5 cents to those shareholders who are not exempt in terms of section 64F of the Income Tax Act.

33. NEW STANDARDS AND AMENDMENTS TO EXISTING STANDARDS AND INTERPRETATIONS THAT ARE NOT YET EFFECTIVE

A number of new standards, and amendments to existing standards and interpretations have been published that are mandatory for the Group's future accounting periods, but that the Group has not early adopted. None of these is expected to have an impact on the consolidated financial statements of the Group in future periods, except for the following:

- IFRS 2 (Amendment) Share-based Payments (effective for periods beginning on or after 1 July 2014)
- IFRS 9 (Revised) Financial Instruments (effective for periods beginning on or after 1 January 2015)
- IFRS 8 Operating Segments (effective for periods beginning on or after 1 July 2014)

Management is currently assessing the impact of the above on the results and disclosures of the Group and intends to adopt the standards at their respective effective dates.

NOTES TO THE FINANCIAL STATEMENTS for the year ended 28 February 2014

34. CHANGES IN ACCOUNTING POLICIES AND COMPARATIVE FIGURES

During the year a number of changes in accounting policies were effected. These were triggered principally by accounting statement changes, and also by decision of the Board. Details of the changes, and the impact on prior year financial statements, are recorded below.

34.1 Consolidated financial statements

34.1.1 Investment in Main Street 445 Proprietary Limited

IFRS 10, 'Consolidated Financial Statements' was issued in August 2012 and replaces the guidance on control and consolidation in IAS 27, 'Consolidated and Separate Financial Statements', and in SIC 12, 'Consolidation – Special Purpose Entities'. The Group concluded a BEE transaction with Thebe Investment Corporation Limited ("TIC") in 2006. In terms of the transaction, a special purpose entity, Main Street 445 Proprietary Limited ("Main Street") was formed as a wholly-owned subsidiary of TIC to acquire a 15% equity stake in CMH Holdings Proprietary Limited. The balance of 85% is owned by the Company.

The Group has determined that, while it did not have control over Main Street under the principles of IAS 27, it does have control over that entity in terms of the current standard. Although the Group does not own any ordinary equity shares in Main Street, an agreement signed by the Company, TIC, and Main Street does enable the Company to control the activities of Main Street, and to earn variable returns therefrom. As a result, Main Street has been consolidated in the financial statements of the Group.

34.1.2 Investment in insurance underwriting activities

The Group conducts insurance underwriting activities through various entities controlled by external financial service providers. These entities were consolidated in terms of IAS 27 and SIC 12. However, the Group has determined that the entities do not constitute "deemed separate entities" as envisaged in IFRS 10 and they have not been consolidated.

As required under IFRS 10, the changes in accounting policy have been applied retroactively and, as a consequence, adjustments have been made in the financial statements of all comparative periods presented.

34.2 Reclassification within Statement of Cash Flows

In the Group financial statements "Finance income received", "Finance costs", and "Dividends paid" were previously classified under the heading "Cash movement from operating activities". They have now been reclassified under the heading "Cash movement from financing activities".

In the Company financial statements, because it is an investment holding entity, "Finance income received" remains under the heading "Cash movement from operating activities", whilst "Dividends paid" has been reclassified under the heading "Cash movement from financing activities".

Comparative figures have been restated. The changes have no impact on "Net movement in cash and cash equivalents".

34.3 Reclassification of wholesale transactions

Revenue arising from the sale of new and used motor vehicles to customers who were themselves dealers in motor vehicles and who purchased the vehicles for resale, was classified as wholesale revenue, and was eliminated and offset against "Cost of sales" in the statement of comprehensive income. This policy has been discontinued and revenue from such sales is now included in "Revenue" and a corresponding adjustment has been made to "Cost of sales". The change has no impact on "Gross profit".

34.4 Reclassification of transactions associated with financing of car hire fleet

The cost of financing the Group's car hire vehicles was included in "Cost of sales" and the year-end liability in "Trade and other payables". This policy has been discontinued. Finance charges are now included in "Finance costs" and the liability is recorded as "Borrowings". The change has no impact on "Profit before taxation" nor on "Total current liabilities".

The effect in the financial statements is summarised as follows:

34. CHANGES IN ACCOUNTING POLICIES AND COMPARATIVE FIGURES continued

GROUP STATEMENT OF FINANCIAL POSITION

	Restated 28 February 2013 R'000	Adjustment Note 34.1 R'000	Adjustment Note 34.4 R'000	Previously reported 28 February 2013 R'000
Non-current assets				
Investments	_	(233 613)	_	233 613
Insurance receivable	1 074	1 074	_	_
Current assets				
Investments	_	(1 000)	_	1 000
Trade and other receivables	264 007	(106)	_	264 113
Cash and cash equivalents	334 931	(5 728)	_	340 659
Total assets	2 494 624	(239 373)	_	2 733 997
Capital and reserves				
Retained earnings	638 027	(118 269)	_	756 296
Non-controlling interest	120	8 102	_	(7 982)
Non-current liabilities				
Advance from non-controlling shareholders of subsidiaries	3 938	(124 446)	_	128 384
Assurance funds	_	(7 548)	_	7 548
Insurance payable	2 608	2 608	_	_
Current liabilities				
Trade and other payables	1 128 197	548	(563 116)	1 690 765
Borrowings	563 116	_	563 116	_
Current tax liabilities	2 266	(368)	_	2 634
Total equity and liabilities	2 494 624	(239 373)	_	2 733 997

NOTES TO THE FINANCIAL STATEMENTS for the year ended 28 February 2014

34. CHANGES IN ACCOUNTING POLICIES AND COMPARATIVE FIGURES continued

GROUP STATEMENT OF FINANCIAL POSITION

	Restated 29 February 2012 R'000	Adjustment Note 34.1 R'000	Adjustment Note 34.4 R'000	Previously reported 29 February 2012 R'000
Non-current assets				
Investments	_	(204 500)	_	204 500
Insurance receivable	2 445	2 445	_	_
Current assets				
Investments	_	(3 000)	_	3 000
Trade and other receivables	212 668	(200)	_	212 868
Cash and cash equivalents	385 994	(9 414)	_	395 408
Total assets	2 268 470	(214 669)	_	2 483 139
Capital and reserves				
Retained earnings	541 523	(88 680)	_	630 203
Non-controlling interest	266	5 567	_	(5 301)
Non-current liabilities				
Non-controlling shareholders of subsidiaries	15 952	(119 537)	_	135 489
Assurance funds	_	(7 731)	_	7 731
Insurance payable	2 746	2 746	_	-
Current liabilities				
Non-controlling shareholders of subsidiaries	_	(4 850)	_	4 850
Trade and other payables	1 020 421	(12)	(525 768)	1 546 201
Borrowings	525 768	-	525 768	-
Current tax liabilities	7 509	(2 172)	_	9 681
Total equity and liabilities	2 268 470	(214 669)	_	2 483 139

34. CHANGES IN ACCOUNTING POLICIES AND COMPARATIVE FIGURES continued

GROUP STATEMENT OF COMPREHENSIVE INCOME

	Restated 28 February 2013 R'000	Adjustment Note 34.1 R'000	Adjustment Note 34.3 R'000	Adjustment Note 34.4 R'000	Previously reported 28 February 2013 R'000
Revenue	9 808 733	(44 113)	881 035	_	8 971 811
Cost of sales	(8 246 446)	_	(881 035)	43 206	(7 408 617)
Gross profit	1 562 287	(44 113)	_	43 206	1 563 194
Other income	_	(3 000)	_	_	3 000
Operating profit	289 827	(47 113)	_	43 206	293 734
Finance costs	(79 868)	-	_	(43 206)	(36 662)
Profit before taxation	222 494	(47 113)	_	_	269 607
Total profit and comprehensive income Attributable to:	156 814	(47 113)	_	_	203 927
Equity holders of the company	156 810	(29 589)	_	_	186 399
Non-controlling interest	4	(17 524)	_	_	17 528
Earnings per share (cents)		, , , ,			
Basic	144,5	(27,2)	_	_	171,7
Diluted basic	142,4	(26,9)	_	_	169,3

NOTES TO THE FINANCIAL STATEMENTS for the year ended 28 February 2014

34. CHANGES IN ACCOUNTING POLICIES AND COMPARATIVE FIGURES continued

GROUP STATEMENT OF CASH FLOWS

	Restated 28 February 2013 R'000	Adjustment Note 34.1 R'000	Adjustment Note 34.2 R'000	Adjustment Note 34.3 R'000	Adjustment Note 34.4 R'000	Previously reported 28 February 2013 R'000
Cash flows from						
operating activities	9 784 160	(44 007)		001 025		8 947 132
Cash receipts from customers Cash paid to suppliers and	9 /84 160	(44 007)	_	881 035	_	8 947 132
employees	(9 598 534)	44 656	_	(881 035)	43 206	(8 805 361)
Cash generated from						
operations	185 626	649		_	43 206	141 771
Finance income	_	_	(12 535)	_	_	12 535
Finance costs Dividends paid	_	_	36 662 66 202	_	_	(36 662) (66 202)
Taxation paid	- (66 667)	- 1 761	00 202	_	_	(68 428)
Net cash movement from	(00 007)	1701				(00 420)
operating activities	118 959	2 410	90 329	_	43 206	(16 986)
Cash flows from						
investing activities		,				
Investments Redemption of insurance	_	(20 000)	_	_	_	20 000
receivables	1 414	1 414	_	_	_	_
Repayment of insurance						
payables	(138)	(138)	_	_	_	-
Net cash movement from	/2/ 722\	(18 724)	_	_	_	(15,000)
investing activities	(34 722)	(10 / 24)	_	_	_	(15 998)
Cash flows from financing activities						
Advance from non-controlling						
shareholders of subsidiaries	(4 909)	20 000	_	_	_	(24 909)
Finance income	12 535	-	12 535	_	_	-
Finance costs	(79 868)	_	(36 662)	_	(43 206)	-
Dividends paid	(66 202)	_	(66 202)	_	_	-
Net cash movement from financing activities	(135 300)	20 000	(90 329)	_	(43 206)	(21 765)
Net movement in cash and						
cash equivalents	(51 063)	3 686	_	_	_	(54 749)
Cash and cash equivalents at						
beginning of year Cash and cash equivalents	385 994	(9 414)	_	-	_	395 408
at end of year	334 931	(5 728)	_	_	_	340 659

34. CHANGES IN ACCOUNTING POLICIES AND COMPARATIVE FIGURES continued

COMPANY STATEMENT OF CASH FLOWS

	Restated 28 February 2013 R'000	Adjustment Note 34.2 R'000	Previously reported 28 February 2013 R'000
Cash flows from operating activities Dividends paid Net cash movement from operating activities	-	66 202	(66 202)
	34 347	66 202	(31 855)
Cash flows from financing activities Dividends paid Net cash movement from financing activities	(66 202)	(66 202)	-
	(63 058)	(66 202)	3 144
Net movement in cash and cash equivalents	143 580	-	143 580

SUBSIDIARIES

	Issued share		Effective holding (indirect)/direct		Shares at amounts w			edness sidiaries
Name of company	capital R	Activity	2014 %	2013 %	2014 R'000	2013 R'000	2014 R'000	2013 R'000
CMH Autogas Products	100	4	(85)	(85)	_	_	_	_
CMH Car Hire	100	2	(85)	(85)	_	_	_	_
CMH Holdings	1 000	4	85	85	1	1	256 092	297 565
CMH Luxury Motors (Lyndhurst)	200	1	(85)	(85)	_	_	_	_
CMH Marine and Leisure	67 000	3	(85)	(85)	_	_	_	_
Combined Motor Finance	2	5	(85)	(85)	_	_	_	_
Datcentre Motors	250 000	1	(85)	(85)	_	_	_	_
Kempster Sedgwick	1 800 400	1	(85)	(85)	_	_	_	_
Mandarin Motors	100	1	(77)	(77)	_	_	_	_
Mandarin Motors Three	100	1	(85)	(85)	_	_	_	_
Pipemakers	100	4	(60)	(60)	_	_	_	_
Waterworld	1	5	(85)	(85)	_	_	_	_
Whitehouse Motors	25	1	(85)	(85)	-	_	-	_
					1	1	256 092	297 565

Notes

- 1. All subsidiaries are Proprietary Limited companies incorporated in South Africa.
- 2. Activity index:
 - 1 retail motor
 - 2 car hire
 - 3 marine and leisure
 - 4 corporate services/other
 - 5 dormant/deregistered in current year
- 3. No business of a subsidiary was managed by a third party during the year under review.
- 4. Although the Company does not own any of the issued ordinary share capital of Main Street 445 Proprietary Limited ("Main Street"), an agreement entered into with the shareholders of Main Street enables the Company to control the activities of Main Street. Consequently Main Street has been consolidated in the financial statements of the Group.

DIRECTORS' EMOLUMENTS

Executive directors	Total R'000	MPD Conway R'000	SK Jackson R'000	JD McIntosh R'000
2014				
Salary	10 356	3 283	3 283	3 790
Performance-related payments	4 400	1 300	1 300	1 800
Share-based payment award	380	380	-	_
Other benefits	783	261	261	261
Contributions to pension and medical aid funds	1 018	319	330	369
	16 937	5 543	5 174	6 220
2013				
Salary	9 5 1 9	2 880	3 064	3 575
Performance-related payments	4 400	1 300	1 300	1 800
Share-based payment award	476	476	_	_
Other benefits	756	252	252	252
Contributions to pension and medical aid funds	1 035	307	347	381
	16 186	5 215	4 963	6 008

Non-executive directors	Total R'000	LCZ Cele R'000	JS Dixon R'000	JTM Edwards R'000	VP Khanyile R'000	D Molefe R'000	M Zimmer- man R'000
2014 Fees	1 477	177	230	397	162	132	379
2013 Fees	1 495	176	215	273	141	105	585

Notes

- 1. All remuneration paid by subsidiary companies.
- 2. "Share-based payment award" represents the cost to the Group, determined in accordance with a Black-Scholes model, of share appreciation rights granted.

DIRECTORS' SHAREHOLDING

('000 shares)	Total	MPD Conway	JTM Edwards	SK Jackson	JD McIntosh	M Zimmer- man	JW Alderslade
Beneficial shareholding at 28 February 2013							
- direct	219 75 171	5 1 308	7 _	87 5 000	112 25 395	- 43 468	8 –
	75 390	1 313	7	5 087	25 507	43 468	8
Shares disposed of during the year – indirect	(15 013)	_	_	_	_	(15 013)	_
Beneficial shareholding at 28 February 2014							
- direct	219	5	7	87	112	_	8
– indirect	60 158	1 308	_	5 000	25 395	28 455	_
	60 377	1 313	7	5 087	25 507	28 455	8
Options held subject to the terms and conditions of the Share Option Scheme 2001 – at R5,12 per share	2 137	338	-	787	1 012	-	_
Rights held subject to the terms and conditions of the CMH Share Appreciation Rights Scheme 2010 ('000 rights)							
At 28 February 2013	425	425	_	_	_	_	-
Exercised during year Granted during year	(100) 125	(100) 125	- -	- -	_ _	_ _	_ _
At 28 February 2014	450	450	-	-	-	-	-

ANALYSIS OF ORDINARY SHAREHOLDERS

	Number of shareholders		Number of shares held ('000)		Percentage of shares held	
	2014	2013	2014	2013	2014	2013
Individuals	610	539	5 028	5 035	5,4	4,6
Nominee companies and trusts	83	74	4 406	4 489	4,7	4,1
Other corporate bodies	114	108	84 239	99 301	89,9	91,3
	807	721	93 673	108 825	100,0	100,0
Holdings						
1 - 2 500	447	374	402	338	0,4	0,3
2 501 - 5 000	106	94	396	349	0,4	0,3
5 001 - 10 000	90	86	690	674	0,7	0,6
Over 10 000	164	167	92 185	107 464	98,5	98,8
	807	721	93 673	108 825	100,0	100,0
Public shareholders	801	715	33 296	33 435	35,5	30,7
Non-public shareholders						
– directors of Company	6	6	60 377	75 390	64,5	69,3
	807	721	93 673	108 825	100,0	100,0

Notes

- 1. So far as is known, only one shareholder other than a director is directly or indirectly beneficially interested in 5% or more of the ordinary issued share capital. Old Mutual Group holds 8,1%.
- 2. A copy of the detailed share register as at 28 February 2014 is available on written request to the company secretary.

STOCK EXCHANGE PERFORMANCE

			2014	2013
Closing price	28 February 2014	(cents)	1 250	1 330
Volume of shares traded		('000)	8 699	13 673
Value of shares traded		(R'000)	117 248	160 903
Number of transactions			2 663	1 657
Volume of shares traded as percentage of total issued shares		(%)	9,3	12,6
JSE General Retailers Index			55 172	60 588
JSE All-share Index			47 329	39 710
Lowest price	21 February 2014	(cents)	1 150	965
Highest price	18 October 2013	(cents)	1 499	1 440
Earnings yield	28 February 2014	(%)	12,5	11,9
Dividend yield	28 February 2014	(%)	6,2	4,6

NOTICE OF MEETING

Notice is hereby given that the twenty-seventh public annual general meeting of shareholders of Combined Motor Holdings Limited will be held in the boardroom at the CMH Head Office located at 1 Wilton Crescent, Umhlanga Ridge, on Thursday, 29 May 2014 commencing at 15h00 for the following purposes:

1. ORDINARY RESOLUTION NUMBER 1

Approval of financial statements

To receive, approve and adopt the financial statements, and the reports of the directors, and audit committee and social, ethics and transformation committee of the Company and the Group for the year ended 28 February 2014.

2. ORDINARY RESOLUTION NUMBER 2

Election and re-election of directors

To confirm the election of the following director who was appointed on 1 February 2014:

N Siyotula

To confirm the re-election of the following directors who retire by rotation in terms of the Memorandum of Incorporation and who have offered themselves for re-election:

- LCZ Cele
- JS Dixon
- ID McIntosh
- M Zimmerman

A brief curriculum vitae of each of the above directors is recorded on page 84. The Board recommends the election of each of the directors.

3. ORDINARY RESOLUTION NUMBER 3

Election of audit and risk assessment committee

To elect members of the audit and risk assessment committee for the ensuing year. The Board proposes the election of the following members:

- JS Dixon (chairman)
- LCZ Cele
- N Siyotula

4. ORDINARY RESOLUTION NUMBER 4

Appointment of external auditor

To appoint PricewaterhouseCoopers Inc. and designated partner SF Randelhoff, as auditor of the Company and the Group for the ensuing year.

5. ORDINARY RESOLUTION NUMBER 5

Remuneration report

To confirm, on a non-binding advisory basis, the approval by shareholders of the remuneration report of the Group. The remuneration report is recorded on pages 22 and 23.

6. SPECIAL RESOLUTION NUMBER 1

To authorise the directors, in terms of Section 45(3) of the Companies Act, 2008 ("Act"), to bind the Company in the provision of direct and indirect financial assistance to a related company.

7. SPECIAL RESOLUTION NUMBER 2

Approval of fees of non-executive directors

To approve, in terms of Section 66(8) of the Act, the fees of non-executive directors for their services as directors, as follows:

	2015 R'000
Chairman of the Board	550
Lead independent director	220
Director	117
Audit and risk assessment committee	
– chairman	150
– member	32
– per meeting	12
Remuneration committee	
– chairman	28
– member	12
– per meeting	8
Social, ethics and transformation committee	
– chairman	28
– member	12
– per meeting	8

In order for an ordinary resolution to be adopted, the support is required of more than 50% of the total number of votes which the shareholders present or represented by proxy at this meeting are entitled to cast.

In order for a special resolution to be adopted, the support is required of more than 75% of the total number of votes which the shareholders present or represented by proxy at this meeting are entitled to cast.

A shareholder who is entitled to attend and vote at the meeting is entitled to appoint a proxy to attend, speak and vote in his stead. The person so appointed need not be a shareholder. In terms of the Act, any shareholder or proxy who attends the meeting must provide satisfactory identification. A South African green bar-coded identification document, driver's licence or passport will be acceptable. Proxy forms should be forwarded to reach the registered office of the Company by no later than 12h00 on Wednesday, 28 May 2014.

The record date in terms of section 59(1)(a) of the Act for shareholders to be recorded on the securities register of the Company in order to receive notice of the annual general meeting is Thursday, 17 April 2014.

The record date in terms of section 59(1)(b) of the Act for shareholders to participate in and vote at the annual general meeting is Friday, 23 May 2014.

By order of the Board of directors

K Fonseca

Company secretary

16 April 2014

CURRICULA VITAE

A brief curriculum vitae of each of the directors standing for election or re-election is as follows:

N SIYOTULA

Nonzukiso (Zukie) Siyotula, CA (SA), was appointed to the Board in February 2014 after being appointed chief executive officer of Thebe Capital. Prior to joining Thebe Capital, Zukie held various senior positions in Barclays Africa Group including CFO for Wealth Management and COO for Africa Finance. Zukie is a Chartered Accountant (SA) and a Chartered Management Accountant (UK). She has an MBA from the Gordon Institute of Business Science and is currently completing an executive programme with Harvard and Insead. She has served on public and private sector boards, as well as non-profit organisations and professional bodies such as ABSIP, AWCA and SAICA.

M ZIMMERMAN

Maldwyn Zimmerman held the position of executive chairman of the Company until October 2007 when he retired and assumed the position of non-executive chairman, a position he held until October 2013. He has been a member of the Board since 1976 and a member of the remuneration committee since 2008. Maldwyn was last re-elected to office in 2011.

JD MCINTOSH

Jebb McIntosh, CA (SA) is a founder director of the Company and has played a pivotal role in its development since 1976. In addition to his involvement in overall strategy and direction, he is responsible for the day-to-day business activities and resources of the Group. Jebb was appointed chief executive officer in 2001 and was last re-elected to office in 2011.

LCZ CELE

Zee Cele, MAcc (Tax) was appointed a non-executive director of the Company and a member of the audit and risk assessment committee in July 2007. She has been a member of the social, ethics and transformation committee since its formation in May 2012. Zee holds a Master of Accountancy (Taxation) degree from Natal University. She serves as a non-executive director on numerous boards including Hulamin Limited, Efficient Group and Avbob. She is also a commercial member of the Tax Court. Zee was last re-elected to office in 2011.

JS DIXON

James Dixon, CA (SA) was appointed to the Board and the audit and risk assessment committee in October 2010. He was appointed chairman of the audit and risk assessment committee in 2011. James retired from PricewaterhouseCoopers Inc. in 2009 after serving as a partner at the firm and its predecessor firm Coopers & Lybrand, for a period of 28 years. During that time he held the positions of Head of KwaZulu-Natal Assurance, Human Resources partner, member of the National Assurance Executive, and Head of KwaZulu-Natal Marketing. James was the partner in charge of the Group's audit during the years 2000 to 2007 and brings with him a wealth of knowledge and experience. His appointment in 2010 was confirmed by shareholders in 2011.

FORM OF PROXY



being the holder/s of ordinary shares of no par value in Combined Motor Holdings Lim	ned,
	ted,
do hereby appoint	
or	
or failing him the chairman of the meeting as my/our proxy to transact on my/our behalf at the annual general meeting of Company to be held at 15h00 on Thursday, 29 May 2014 and at each adjournment thereof.	the
Signature(s) Date	

Please indicate with an "X" in the appropriate space below how you wish your vote to be cast:

	For	Against	Abstention
Ordinary resolution number 1			
Ordinary resolution number 2.1: N Siyotula			
Ordinary resolution number 2.2: LCZ Cele			
Ordinary resolution number 2.3: JS Dixon			
Ordinary resolution number 2.4: JD McIntosh			
Ordinary resolution number 2.5: M Zimmerman			
Ordinary resolution number 3.1: JS Dixon			
Ordinary resolution number 3.2: LCZ Cele			
Ordinary resolution number 3.3: N Siyotula			
Ordinary resolution number 4			
Ordinary resolution number 5			
Special resolution number 1			
Special resolution number 2			

Notes

- 1. A shareholder who is entitled to attend and vote at the meeting is entitled to appoint a proxy to attend, speak and vote in his stead. The person so appointed need not be a shareholder.
- 2. Proxy forms should be signed, dated and forwarded to reach the registered office of the Company, 1 Wilton Crescent, Umhlanga Ridge 4319, by no later than 12h00 on Wednesday, 28 May 2014.
- 3. If no direction is given as to how a vote is to be cast, then the proxy holder will be entitled to vote as he/she deems fit.
- 4. In terms of the Act, any shareholder or proxy who attends the meeting must provide satisfactory identification. A South African green bar-coded identification document, driver's licence or passport will be acceptable.

Registered office Postal address

ADMINISTRATION

Registration number: 1965/000270/06 Income tax reference number: 9471/712/71/2

Share code: CMH ISIN: ZAE000088050

DIRECTORS

LCZ Cele, BCom, Postgrad Dip Tax, MAcc (Tax)

(independent non-executive)
MPD Conway, CA (SA) (executive)

JS Dixon, CA (SA) (independent non-executive)

JTM Edwards, CA (SA) (independent non-executive)

SK Jackson, BCom (Hons) (Tax Law), CA (SA) (executive)

JD McIntosh, CA (SA) (executive)

D Molefe, BCom, BCompt (Hons), Masters International

Accounting, CA (SA) (independent non-executive)

N Siyotula, CA (SA), MBA (independent non-executive)

M Zimmerman (non-executive)

JW Alderslade, CA (SA) (alternate to N Siyotula and D Molefe)

EXECUTIVE COMMITTEE

SL Atkinson

BWJ Barritt

JP de Bruyn

K Fonseca

GP Gray

RJ Minnaar

TH Morey

CG Webber

COMPANY SECRETARY

K Fonseca

TRANSFER SECRETARIES

Computershare Investor Services Proprietary Limited

PO Box 61051 Marshalltown 2107

BUSINESS ADDRESS AND REGISTERED OFFICE

1 Wilton Crescent Umhlanga Ridge 4319

POSTAL ADDRESS

PO Box 1033

Umhlanga Rocks 4320

AUDITOR

PricewaterhouseCoopers Inc.

SPONSORS

 ${\bf Pricewater house Coopers\ Corporate\ Finance}$

Proprietary Limited

Private Bag X36

Sunninghill 2157

BANKERS

First National Bank of South Africa

SHAREHOLDERS' DIARY

Year-end	February	
Annual general meeting	May	
REPORTS		
Interim	October	
Integrated annual report	May	
DIVIDENDS		
Interim	Declared October	
	Paid December	
Final	Declared April	
	Paid June	



www.cmh.co.za